



Matthew Trethaway | Lighting/ Electrical | Advisor: Dr. Houser | Advisor: Ted Dannerth

Corbin Building

192 Broadway New York, NY

Final Thesis Presentation

4/11/2012



Presentation Outline

Corbin Building

Electrical Depth

Lighting Depth

Breadth Topics

Lighting Depth

Introduction

Wire vs. Bus Duct

Façade | FSTC Lobby

Architectural | Mechanical

MAE Daylighting

Retail

Conclusion

Corbin Building Location






Fulton Street Transit Center

Corbin Building

Corbin Building | Electrical Depth | Lighting Depth | Breadth Topics | Lighting Depth | MAE | Conclusion

Site Layout


Fulton Street Transit Center





Theme

"Renovation and integration into the design of the Transit Center while preserving its historic character."



- Built in 1888 by Francis Kimball
- Named for Austin Corbin President of Long Island Rail Road (LIRR)
- Wrought-Iron Frame
- First to be dubbed "skyscraper"
- First to use gearless-traction Otis Elevator

Corbin Building History

Corbin Building Statistics

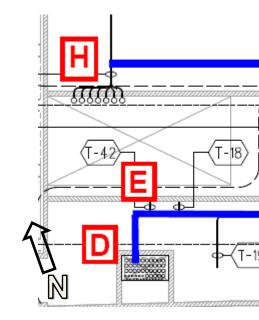


- Renovation of Retail / Office Space
- Size
 - 53,000 Square Feet
- Cost \$59.5 Million
- Owner
 - Metropolitan Transit Authority (MTA)
- Architect
 - Page Ayres Cowley Architects
- SMEP
 - Arup
- Contractor
 - Judlau Contracting

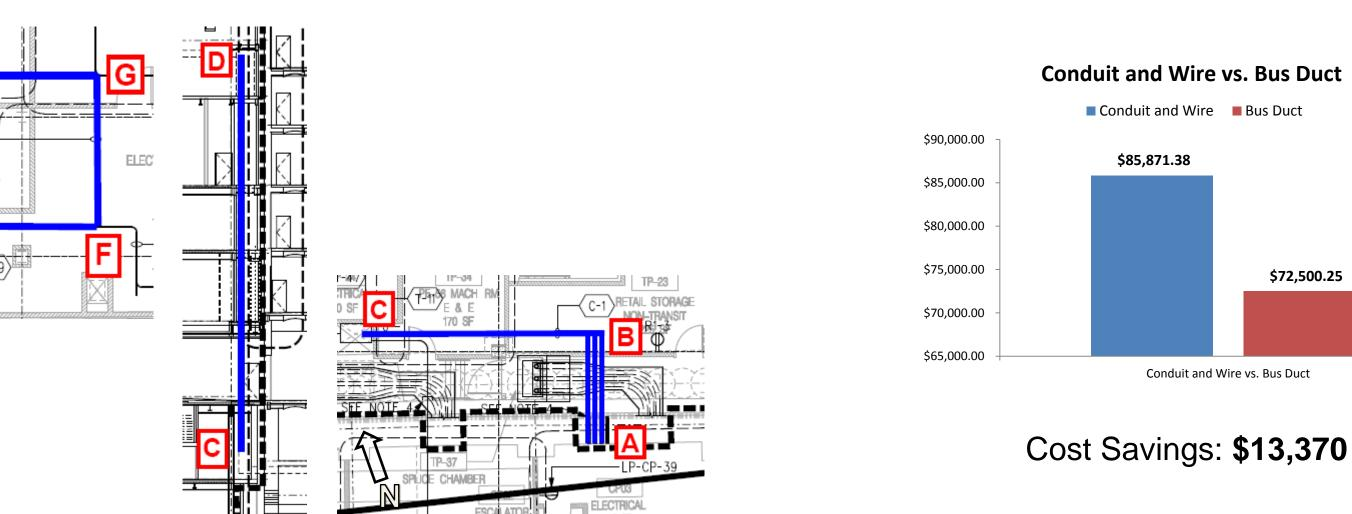


Wire vs. Bus Duct

- 800 Amp Main Feeder
 - From: 5th Floor Electric Room in FSTC
 - To: Basement Electric Room in Corbin Building
- Copper Wire- 3 Sets of
 - Phase & Neutral: 500 MCM
 - Ground: 250 MCM
- Conduit- Rigid Galvanized Steel
 - 4 Inch
- Bus Duct- 800Amp Copper



Corbin Building | *Electrical Depth* | Lighting Depth | Breadth Topics | Lighting Depth | MAE | Conclusion



Feeder Pathway

Results

■ Conduit and Wire ■ Bus Duct

\$72,500.25

Conduit and Wire vs. Bus Duct




Façade

Design Criteria

Appearance- historical landmark Hierarchy-guidance **Connection-** historic & modern



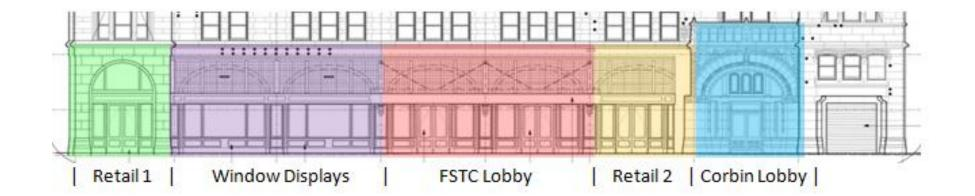


Corbin Building | Electrical Depth | *Lighting Depth* | Breadth Topics | Lighting Depth | MAE | Conclusion

Schematic Design










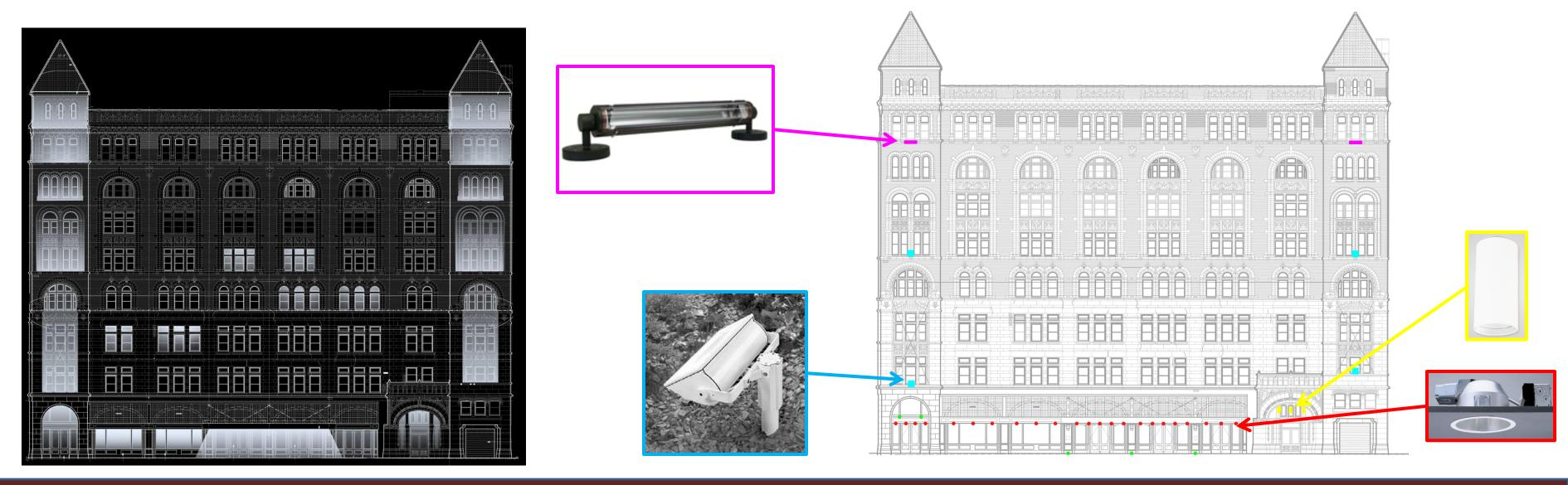
Façade

Design Criteria

Appearance- historical landmark Hierarchy-guidance **Connection-** historic & modern







Corbin Building | Electrical Depth | *Lighting Depth* | Breadth Topics | Lighting Depth | MAE | Conclusion

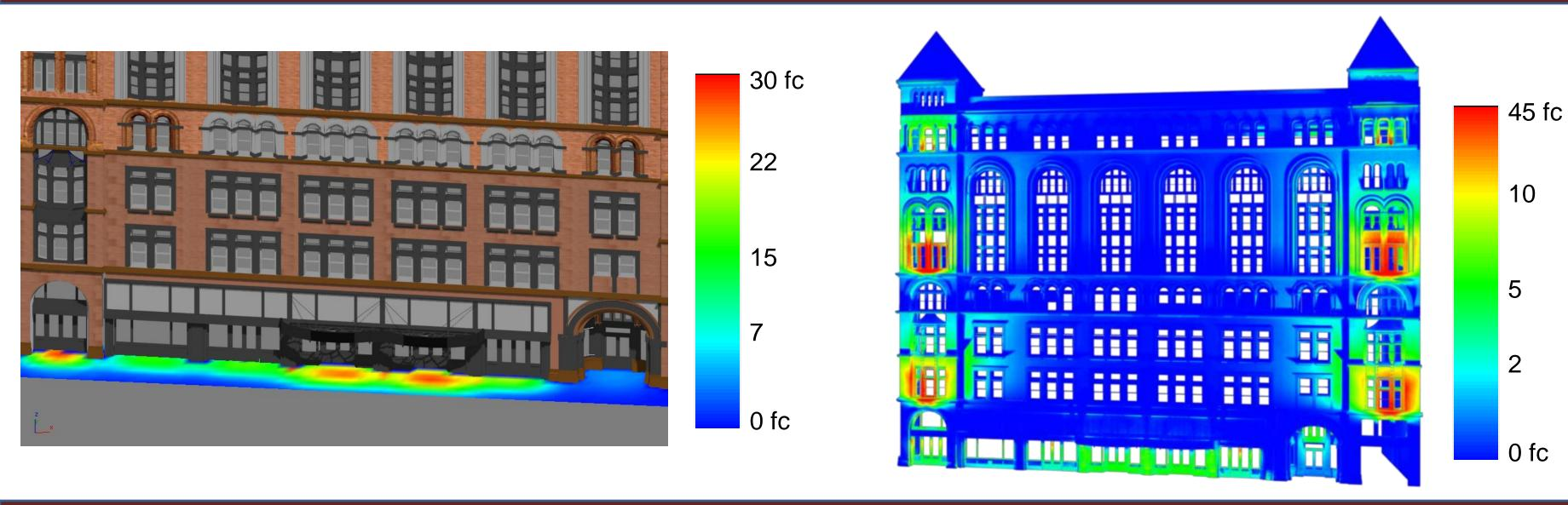
Schematic Design

Final Lighting Plan



Sidewalk Illuminance





Façade Pseudo Rendering


Rendering Lobby Entrance

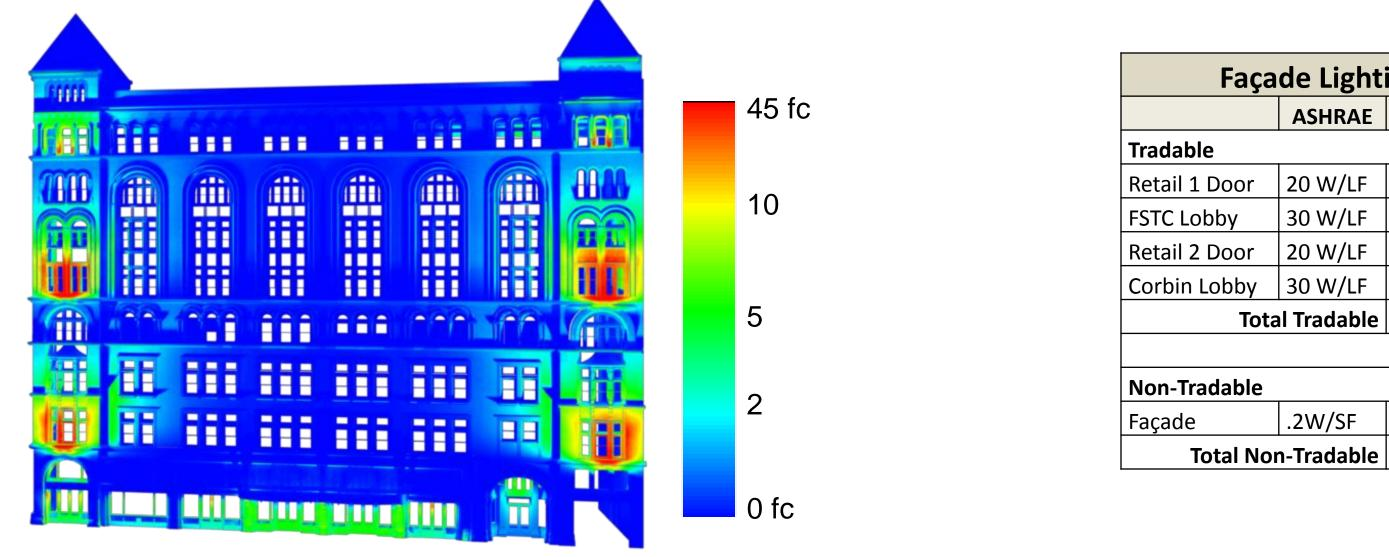




Final Rendering







Façade Pseudo Rendering



Corbin Building | Electrical Depth | *Lighting Depth* | Breadth Topics | Lighting Depth | MAE | Conclusion

Façade Statistics

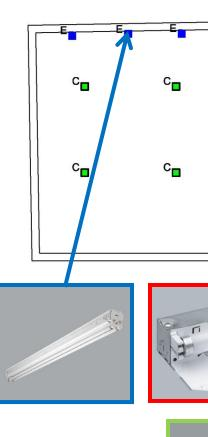
ing Power Density						
Watts Allowed	Watts Used					
388 244						
1224	726					
408	108					
612	108					
2632	1186					
3240	1832					
3240 1832						



Lobby

Design Criteria

- Welcoming- Inviting interior to draw one in
- Connection- Linking Corbin Building & Fulton Street Transit Center
- **Guiding-** Lead to a destination
- Safety- Illuminated area
- Illuminance
 - Horizontal- 10 fc
 - Vertical- 3 fc at 5' AFF

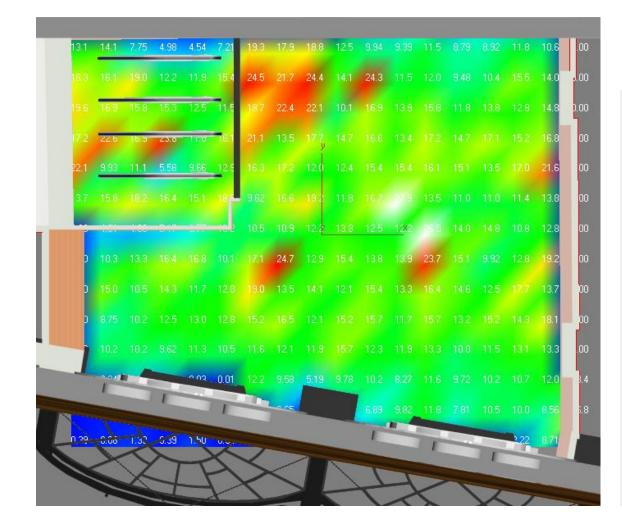




Corbin Building | Electrical Depth | Lighting Depth | Breadth Topics | Lighting Depth | MAE | Conclusion

Lighting Layout


C




Illuminance

Avg. Illuminance= 13.4 fc

Final Rendering



Corbin Building | Electrical Depth | *Lighting Depth* | Breadth Topics | Lighting Depth | MAE | Conclusion



Lobby Lighting Power Density					
Туре	Quantity	Input Watts	Total Watts		
С	9	45	405		
D	16	30	480		
Е	13	31	403		
Total Watts		1288			
Total SF		1460			
ASHREA 90.1 (W/SF)		1.3			
LPD (W/SF)		0.88			

Final Rendering

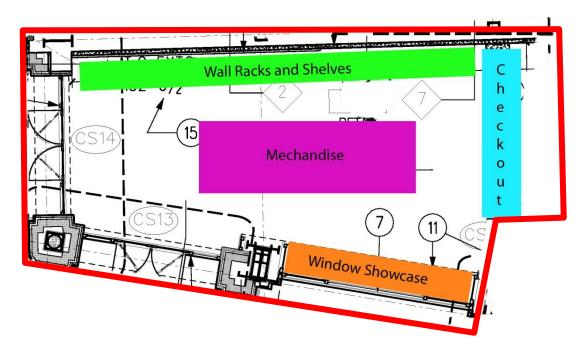


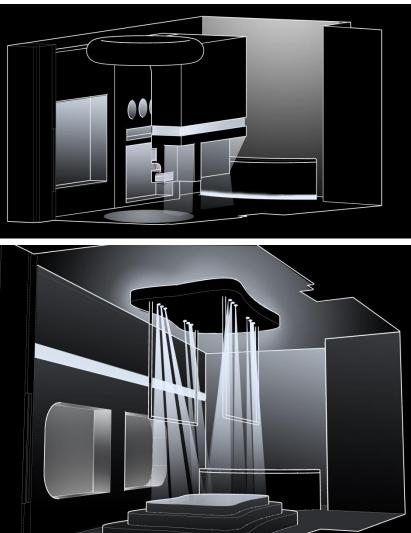


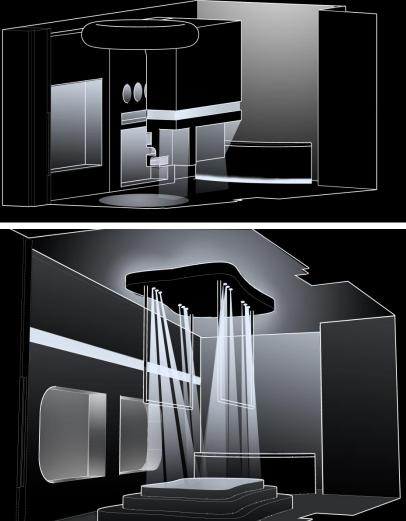
Architectural- Retail Space

Retail Statistics

- Fit out by Tenant
- Size: 840 Square Feet
- Boutique Clothing
- Upscale





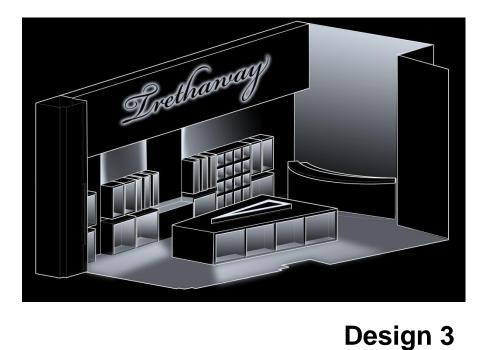



Corbin Building | Electrical Depth | Lighting Depth | *Breadth Topics* | Lighting Depth | MAE | Conclusion

Schematic Design



Design 1






Design 2



Rendering





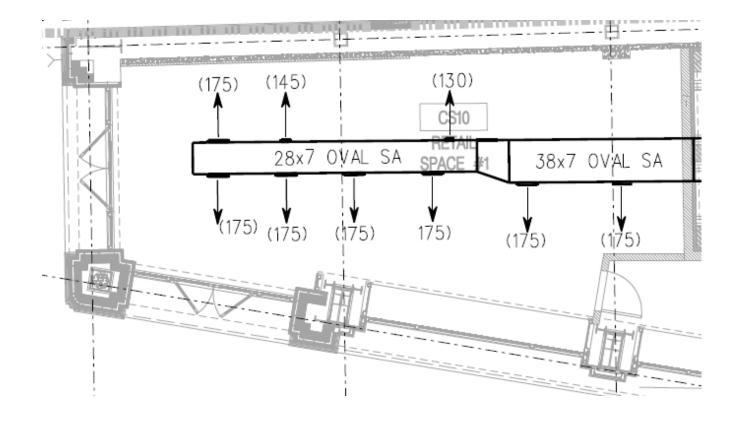


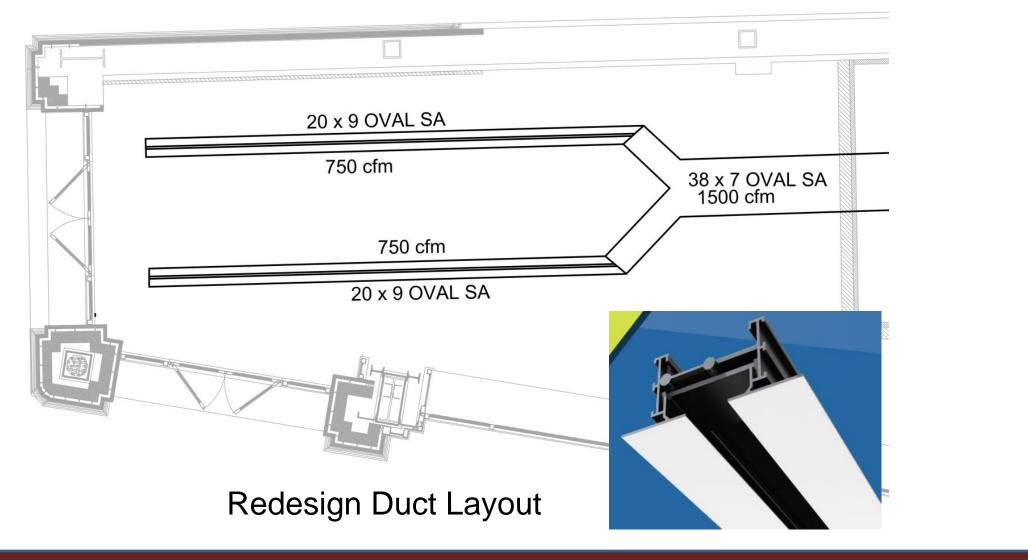






Mechanical- Retail Space






Existing Duct Layout

Corbin Building | Electrical Depth | Lighting Depth | *Breadth Topics* | Lighting Depth | MAE | Conclusion

Rendering






Retail Space

Design Goals

- Welcoming- inviting interior to draw one in
- **Guiding-** lead to a destination
- **Comfort-** minimal glare & view of fixtures
- **Dynamic-** ability to adjust
- General Retail Illuminance- 30 fc at 2'-6" AFF
- Feature Displays- x10 fc greater than illuminance of adjacent spaces



Corbin Building | Electrical Depth | Lighting Depth | Breadth Topics | Lighting Depth | MAE | Conclusion

Store Layout

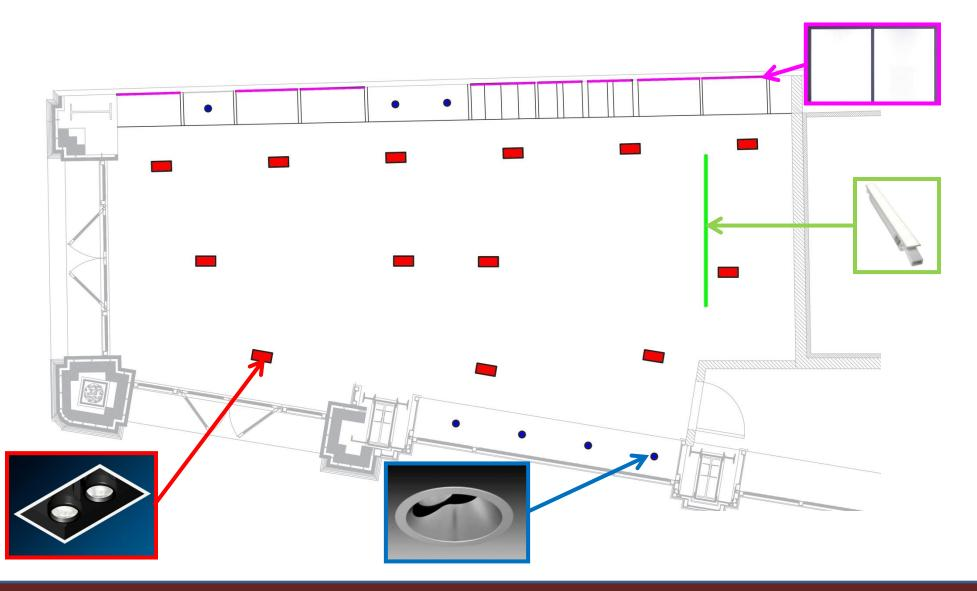


Store Layout



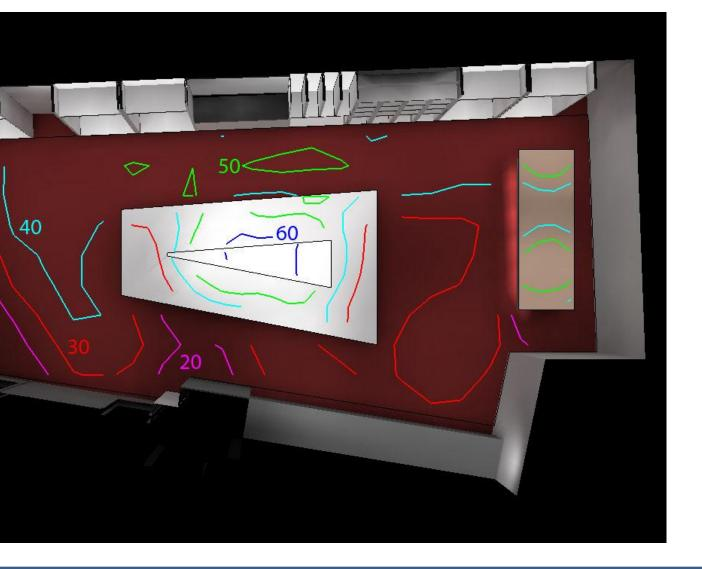


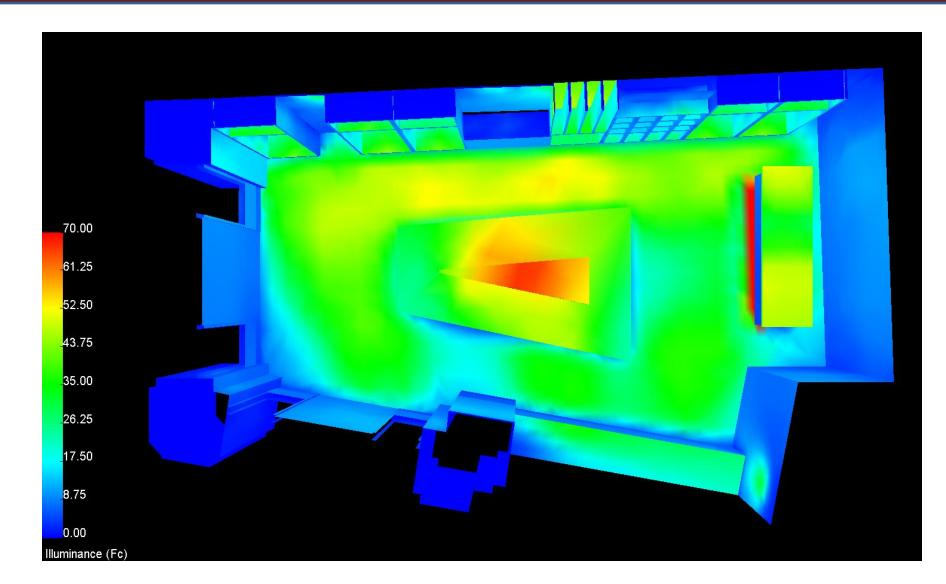
Lighting Plan





Corbin Building | Electrical Depth | Lighting Depth | Breadth Topics | Lighting Depth | MAE | Conclusion






Illuminance

Pseudo Illuminance



East Interior View






Corbin Building | Electrical Depth | Lighting Depth | Breadth Topics | Lighting Depth | MAE | Conclusion

West Interior View

North Interior View




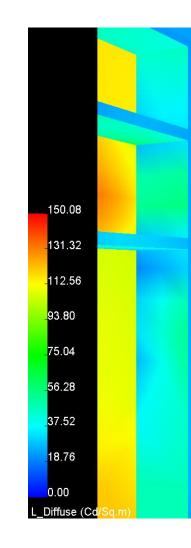




East Interior View








Corbin Building | Electrical Depth | Lighting Depth | Breadth Topics | Lighting Depth | MAE | Conclusion

East Pseudo Color View


Retail Statistics



Retail Lighting Power Density					
Туре	Quantity	Input Watts	Total Watts		
К	13	89	1157		
L	9	12.5	112.5		
М	9	170	1530		
Ν	7	14	98		
		Total Watts	2897.5		
		Total SF	840		
ASHREA 90.1 (W/SF)			1.4		
Additional Power Allowance (W)			2176		
Decorative Lighting (1.0 W/SF)			840		
Total Watts Allowed (W)			3016		
Total Watts Used (W)		2897.5			
LPD (W/SF)			3.45		



MAE Focus- Daylighting




Daylight penetration on 3rd floor office •


Lower Manhattan New York, NY

Congested area of tall buildings

Site Location

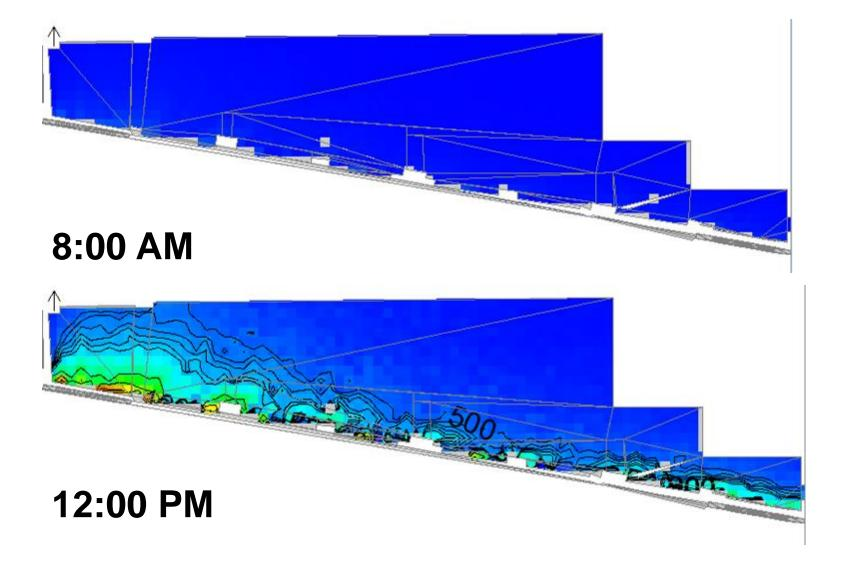


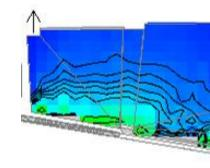




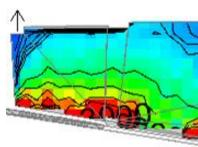


December 21st



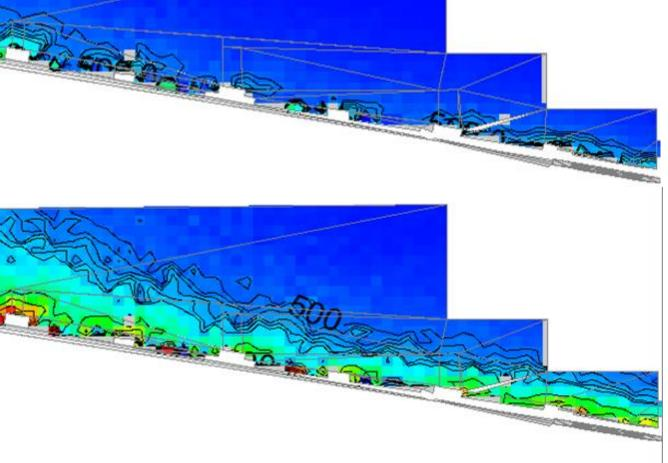


8:00 AM



12:00 PM

Corbin Building | Electrical Depth | Lighting Depth | Breadth Topics | Lighting Depth | MAE | Conclusion

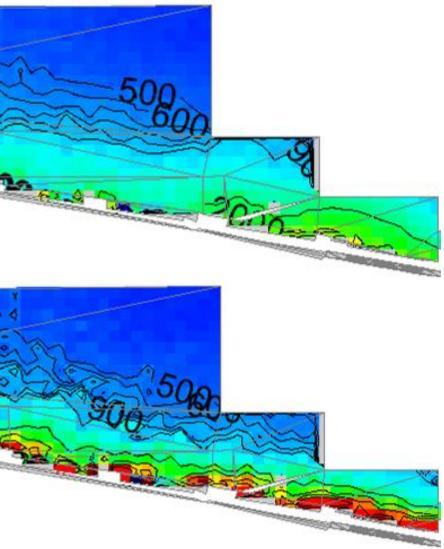


8:00 AM

12:00 PM

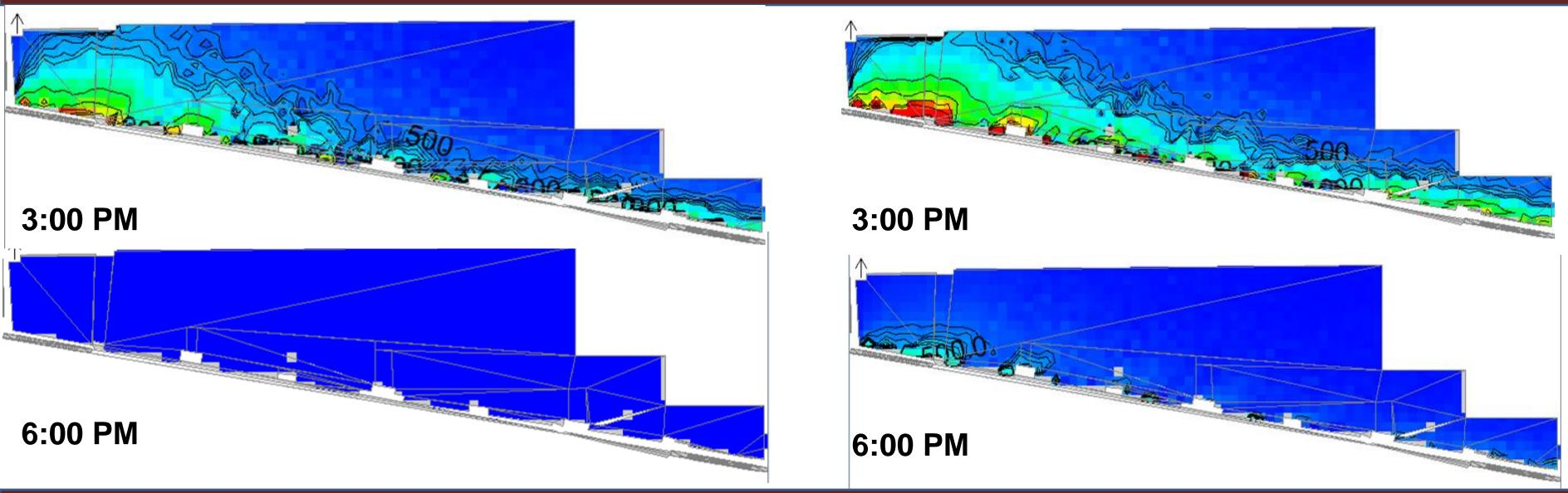
March 20th

June 21st

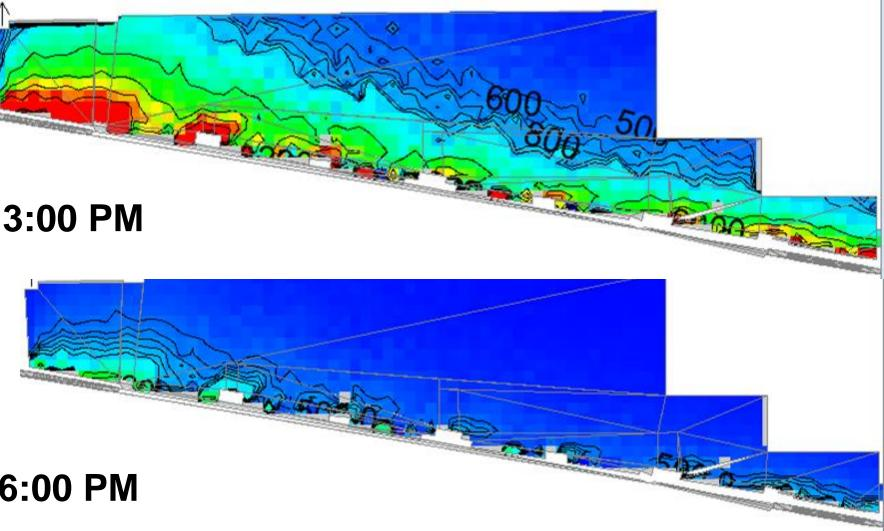


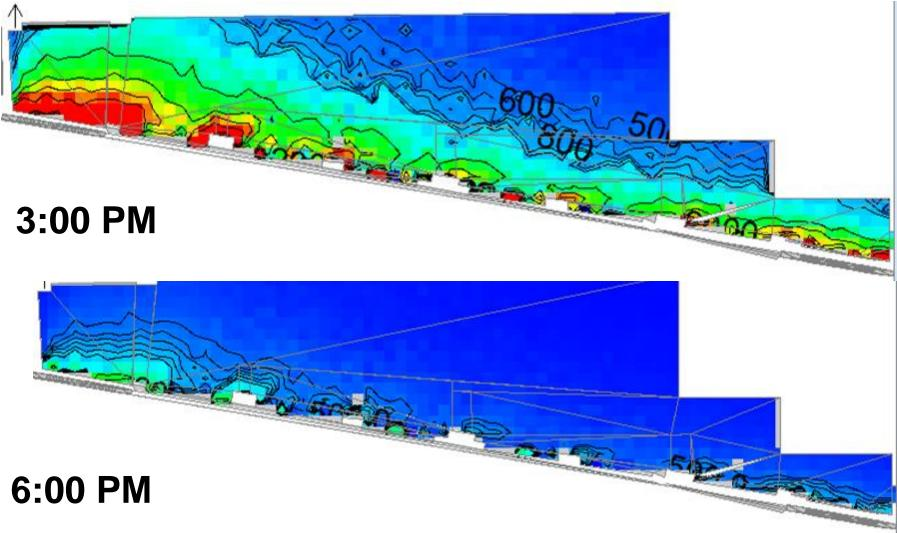


December 21st







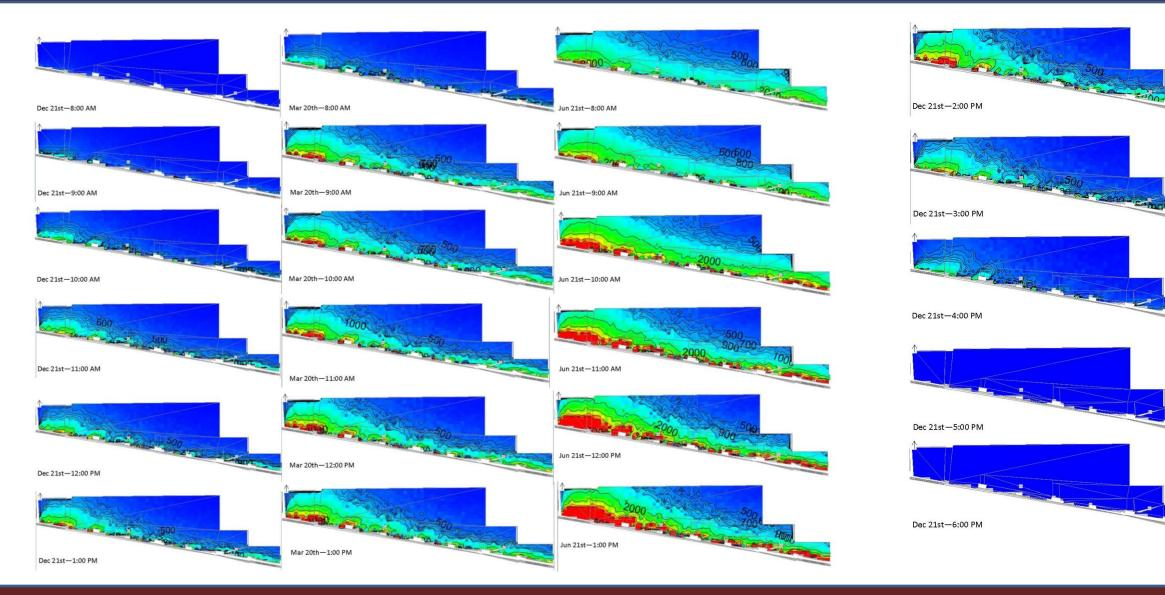








8:00 AM- 1:00 PM



Corbin Building | Electrical Depth | Lighting Depth | Breadth Topics | Lighting Depth | MAE | Conclusion

2:00 PM- 6:00 PM

- Most sunlight penetration on west side
- Shades would best be optimized on the west
- Shading on east from exterior buildings

Conclusions

•

Corbin Building | Electrical Depth | Lighting Depth | Breadth Topics | Lighting Depth | MAE | Conclusion

Conclusions

Lighting Design

- Highlight architectural details
 - Clean modern design •
- Promote safety and integration

Daylighting

Sufficient daylight penetration •

Architectural & Mechanical

Redesign provides a modern and upscale design



Corbin Building | Electrical Depth | Lighting Depth | Breadth Topics | Lighting Depth | MAE | Conclusion

Acknowledgements

Penn State AE Faculty

- Dr. Mistrick
- Dr. Houser
- Mr. Dannerth

Arup

Family and Friends









Matthew Trethaway | Lighting/ Electrical | Advisor: Dr. Houser | Advisor: Ted Dannerth

Comments and Questions

