# **Thesis Presentation**

#### Prince Frederick Hall, University of Maryland

Completed by: Lauren Kandt PSU AE, Construction Management Advisor: Ray Sowers April 2014



- Infinity System Investigation
- Grey Water System Investigation
- Photovoltaic Cell Window Investigation Architectural Breadth
  - Information Transfer Research
    - Survey Results App Business Plan
    - Recommendation



• Building Information

- Infinity System Investigation
- Grey Water System Investigation
- Photovoltaic Cell Window Investigation
  o Architectural Breadth
- Information Transfer Research
  - Survey Results
  - App Business Plan
- Recommendation







# Infinity Structural System Investigation

#### Introduction

• Building Information

#### Infinity System Investigation


- Grey Water System Investigation
- Photovoltaic Cell Window Investigation
  Architectural Breadth
- Information Transfer Research
  - Survey Results
  - App Business Plan
- Recommendation

Project
Shafer and Grace
Prince Frederick


	Duration Estimates													
Floor Area Days/ Floor Structural Durations (2-7 floors)														
e	14000	9		Cast-In-Place	114 days									
Hall	22512	15		Infinity	90 days									
Duration Difference 24 days														











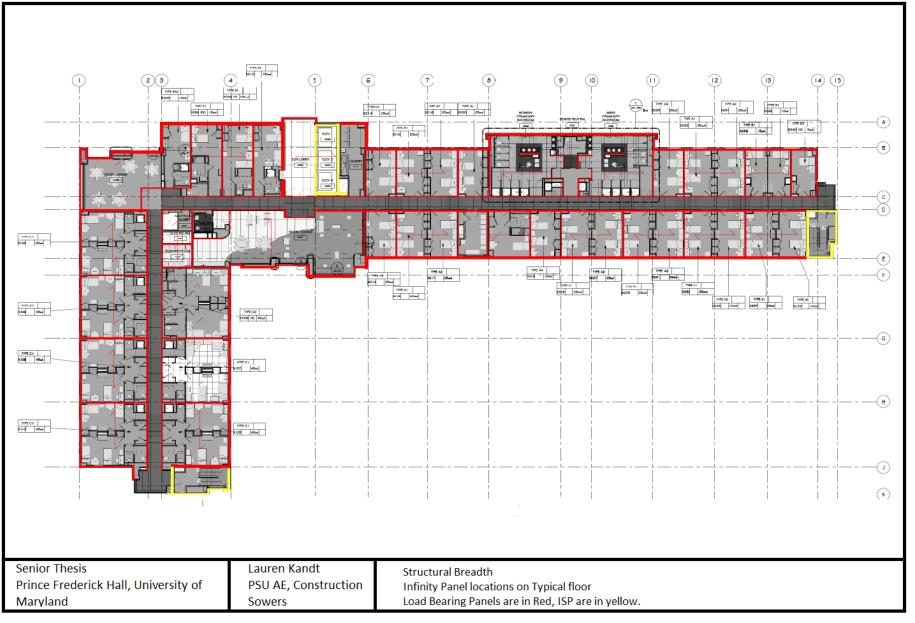


• Building Information

#### Infinity System Investigation

- Grey Water System Investigation
- Photovoltaic Cell Window Investigation • Architectural Breadth
- Information Transfer Research Survey Results
  - App Business Plan
- Recommendation





## Infinity Structural System Investigation

-					_		_									_	
	Cost Comparison between Concrete Columns/Decking and Infinity Panels/Decking																
	Floor 4 only																
	#	unit	Mat	terial/Unit	Ma	iterial Total	Lab	or/ Unit	Labor Total	Equ	ipment/ Unit	Equi	ipment total	Tota	l plus O&P	То	tal
Infinity Panels	2507.02	LF	\$	11.30	\$	28,329.33	\$	13.05	\$32,716.61	\$	-	\$	-	\$	32.50	\$	81,478.15
ISP	223.2	LF	\$	11.30	\$	2,522.16	\$	13.05	\$ 2,912.76	\$	-	\$	-	\$	32.50	\$	7,254.00
EPICOR Metal Decking	22512	SF	\$	1.65	\$	37,144.80	\$	0.41	\$ 9,229.92	\$	0.03	\$	675.36	\$	2.59	\$	58,306.08
Rebar	6	Ton	\$	1,050.00	\$	6,300.00	\$	540.00	\$ 3,240.00	\$	-	\$	-	\$	2,025.00	\$	12,150.00
Concrete	22512	SF	\$	1.97	\$	44,348.64	\$	0.85	\$19,135.20	\$	0.28	\$	6,303.36	\$	3.75	\$	84,420.00
Totals:			Mat	terial	\$	118,644.93	Lat	oor	\$67,234.49	Equ	uipment	\$	6,978.72	Gra	nd Total	\$:	243,608.23
	Original C										iginal Cost 4t	h floo	or Concrete	\$	377,000.00		

Difference \$133,391.7

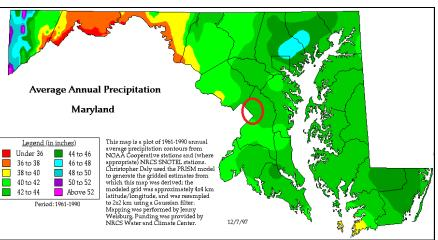
# Grey Water System Investigation

Introduction

• Building Information

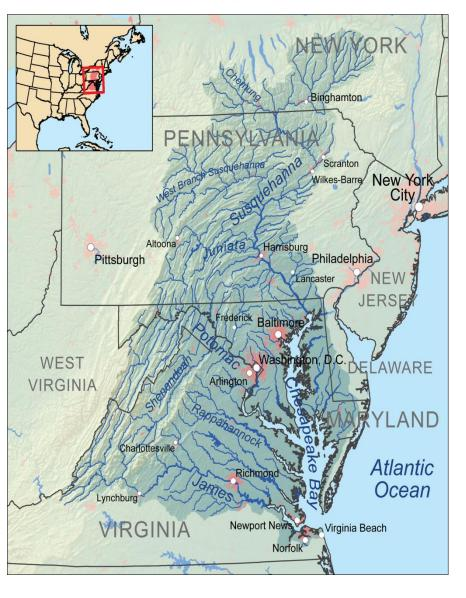
- Infinity System Investigation
- Grey Water System Investigation
- Photovoltaic Cell Window Investigation
  o Architectural Breadth
- Information Transfer Research
  Survey Results
  - App Business Plan
- Recommendation

1
Initia
Origninal Building Tota
Rainwater Collected
Adjusted Building Tota
Greywater Reuse
Adjusted Building Tota
1

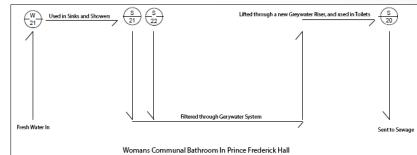


l Results									
	Gallo	ns							
	Per Day	Per Year							
ls	12203.2	4454168							

		546324
I .		3907844
	1879.2	685908
I	10324	3768260



Water Use Estimates											
				Per Fl	oors 2-7						
Toilets		# units	# of students	Flush per day/student	Gallons per flush	Gallons/day/student	Gallons per day	Gallons per year			
Toilet	Female	12	38	3	1.6	4.8	182.4	66576			
Tonet	Male	10	38	0.5	1.6	0.8	30.4	11096			
Urinal	Male	2	38	2.5	1	2.5	95	34675			
Other		# units	# of students	minutes/day/student	avg. gallons/minute	Gallons/day/student	Gallons per day	Gallons per year			
Sinks	Female	16	38	5	2.2	11	418	152570			
SILIKS	Male	16	38	5	2.2	11	418	152570			
Showers	Female	10	38	10	1.5	15	570	208050			
Showers	Male	10	38	5	1.5	7.5	285	104025			
				Per	Floor 1						
Toilets		# units	# of students	Flush per day	Gallons per flush	Gallons/day/student	Gallons per day	Gallons per year			
Toilet	Female	7	4	3	1.6	4.8	19.2	7008			
Tonet	Male	6	4	0.5	1.6	0.8	3.2	1168			
Urinal	Male	1	4	2.5	1	2.5	10	3650			
Other		# units	# of students	minutes/day/student	avg. gallons/minute	Gallons/day/student	Gallons per day	Gallons per year			
Sinks	Female	6	4	5	2.2	11	44	16060			
SILIKS	Male	6	4	5	2.2	11	44	16060			
Chausan	Female	3	4	10	1.5	15	60	21900			
Showers	Male	3	4	5	1.5	7.5	30	10950			
							Gallons per day	Gallons per Year			
						Building Totals	12203.2	4454168			



Greywater Riser Visualization

Used in Sinks and Showers	Lifted through a new Greywater Riser, and used in Toilets
Drained thorough graywater riser	1
Fresh Water In	
	Individual Bathroom In Prince Frederick Hall Greywater Riser Visualization

# Grey Water System Investigation

Introduction

- Infinity System Investigation
- Grey Water System Investigation
- Photovoltaic Cell Window Investigation
  o Architectural Breadth
- Information Transfer Research
  - o Survey Results
  - App Business Plan
- Recommendation

	Estimated Greywater Source and Use											
Source		#/floor	#/Floors 2-7	# Students	Students/ Floors 2-7	Unit /Day/Student	Unit	Gallons/Unit	Gallon/Day/Student	Gallon/Day	Gallon/Year	
Sink	Female	3	18	22	132	5	Minutes	2.2	11	1452	529980	
JIIK	Male	3	18	22	132	5	Minutes	2.2	11	1452	529980	
Shower	Female	4	24	22	132	10	Minutes	1.5	15	1980	722700	
JIOWEI	Male	4	24	22	132	5	Minutes	1.5	7.5	990	361350	
				Total Sink Grey	water	1059960						
									Total Shower Gre	eywater	1084050	
									Total Source Gre	ywater	2144010	
Use												
Toilets	Female	4	24	22	132	3	Flush	1.6	4.8	633.6	231264	
Tonets	Male	2	12	22	132	0.5	Flush	1.6	0.8	105.6	38544	
Urinals	Male	2	12	22	132	2.5	Flush	1	2.5	330	120450	
									Total Used Grey	/water	390258	

# Photovoltaic Cell Window Investigation

Introduction

• Building Information

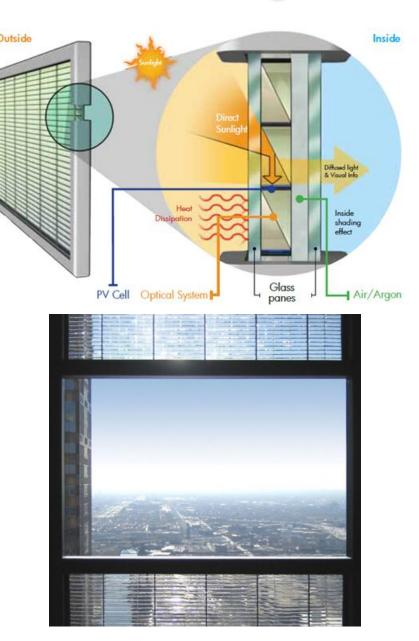
- Infinity System Investigation
- Grey Water System Investigation
- Photovoltaic Cell Window Investigation

Architectural Breadth

- Information Transfer Research
  - Survey Results
  - App Business Plan
- Recommendation







	Estimated Energy Consumption												
	Avg. Consumption		<b>Consumption Total</b>		Annual								
Unit	/Unit (KwH)	# of Unit	(KWH)	\$/KWH	Cost								
Students	505.74	388	196227.12	0.129	25313.3								
SqFt	24	22300	535200	0.129	69040.8								
		Building Total	731427.12	0.129	94354.1								

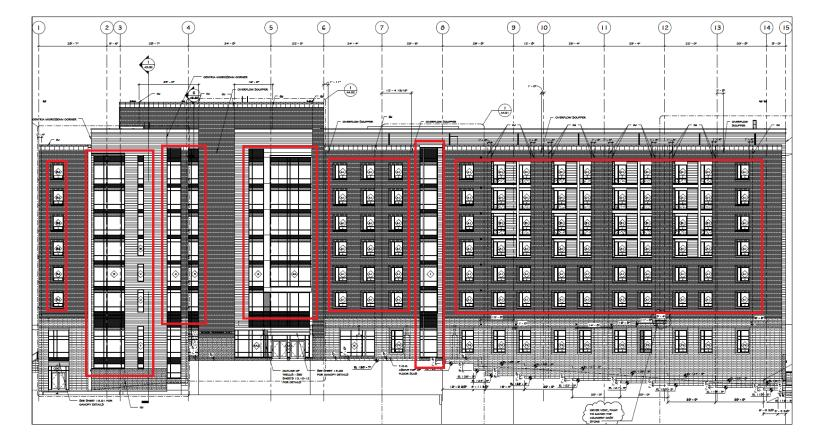
Estimated Energy Gain Annual											
KWH/SF SF KWH Total \$/KWH Savings											
Dorm Windows	9.63	5675.88	54658.72	0.13	7050.98						
Curtain Wall	9.63	6685.00	64376.55	0.13	8304.57						
	Total KWH 119035.27 Total Savings 15355.55										

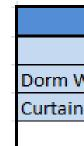
	Energy Gains Annual - New Windows											
KWH/SF SF KWH Total \$/KWH Savings												
Dorm Windows	9.63	<mark>614</mark> 9	59214.87	0.129	7638.72							
Curtain Wall	9.63	6685	64376.55	0.129	8304.57							
	Total KWH 123591.42 Total Savings 15943.3											

# Photovoltaic Cell Window Investigation

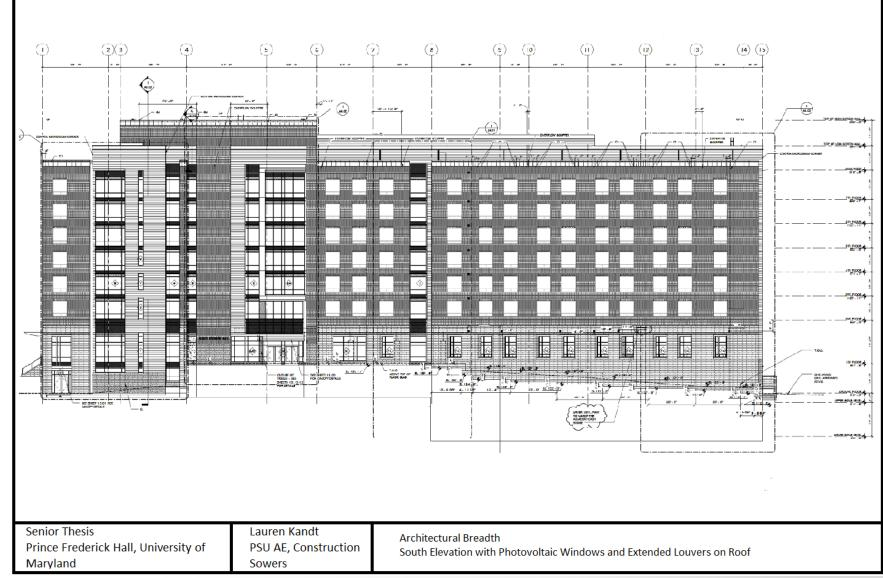
Introduction

- Infinity System Investigation
- Grey Water System Investigation
- Photovoltaic Cell Window Investigation • Architectural Breadth
- Information Transfer Research
  - Survey Results
  - App Business Plan
- Recommendation





Energy Gains Annual - New Windows											
	KWH/SF	SF	KWH Total	\$/KWH	Savings						
Windows	9.63	6149	59214.87	0.129	7638.72						
n Wall	9.63	6685	64376.55	0.129	8304.57						
		Total KWH	123591.42	Total Savings	15943.3						



## **Information Transfer Investigation**

#### Introduction

• Building Information

- Infinity System Investigation
- Grey Water System Investigation
- Photovoltaic Cell Window Investigation
  o Architectural Breadth


#### Information Transfer Research

Survey Results

App Business Plan

Recommendation











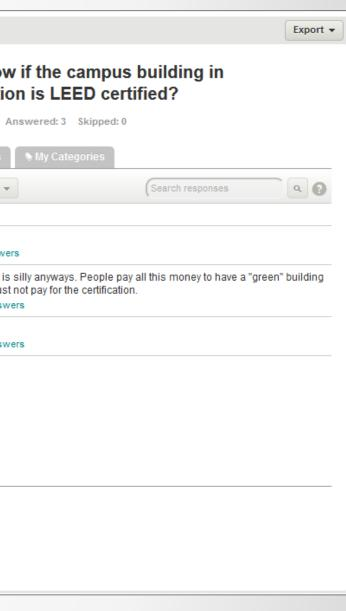
### Information Transfer Investigation

Introduction

- Infinity System Investigation
- Grey Water System Investigation
- Photovoltaic Cell Window Investigation
  o Architectural Breadth
- Information Transfer Research
  - Survey Results
  - App Business Plan
- Recommendation

					Customize	Expo
	W	hat is yo	ur job on o	campus?		
			ered: 3 Skipped			
Residential Assistant						
Custodian						
Office Worker/ Desk Consultant						
Other						
	0%	20%	40%	60%	80%	100
Answer Choices				_	Responses	
Residential Assist	100%	3				
Custodian		0%	0			
Office Worker/ De		0%	0			
	0%	0				
Other	Total					

27	
Do you knov questi	
	A
• Responses (3)	
Categorize as 👻 Filter by Category	
Showing 3 responses	
No idea matey. 3/17/2014 6:12 PM View respondent's answ	e
It is most definitely not. LEED certification is when they can do the same things, and jus	
3/17/2014 12:05 PM View respondent's answ	V
no, i do not know 3/17/2014 12:00 PM View respondent's answ	v

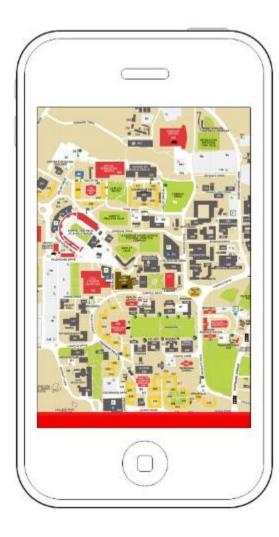



#### Information Transfer Research

Introduction

- Infinity System Investigation
- Grey Water System Investigation
- Photovoltaic Cell Window Investigation
  o Architectural Breadth
- Information Transfer Research
  - o Survey Results
  - App Business Plan
- Recommendation









• Building Information

- Infinity System Investigation
- Grey Water System Investigation
- Photovoltaic Cell Window Investigation
  o Architectural Breadth
- Information Transfer Research
  - Survey Results
  - App Business Plan
- Recommendation



#### Recommendations





Senior Thesis Prince Frederick Hall, University of Maryland Completed by: Lauren Kandt PSU AE, Construction Management Advisor: Ray Sowers April 2014

# Questions?

Thank you for your time and attendance.