

engineering center oakland university lighting schematic initial design development presentation

JOHNCONLEY



building

```
name engineering center

location rochester, mi

owner oakland university school of engineering and computer science

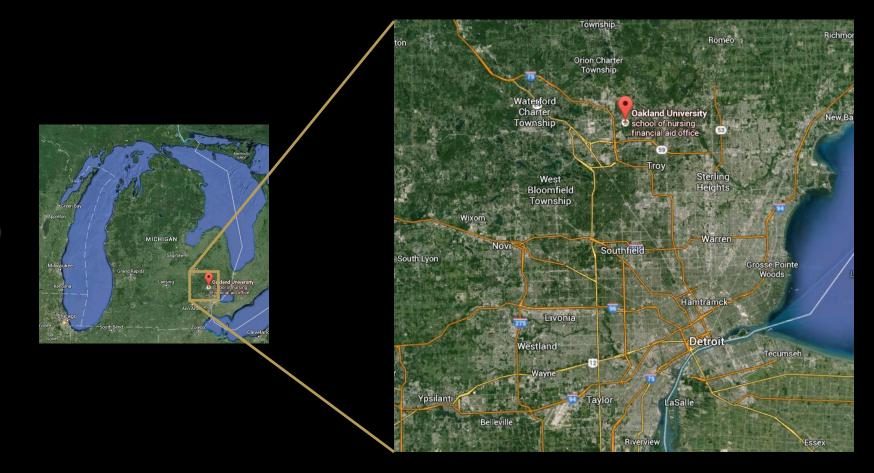
size 136,653 sf

cost $57 million

architect smithgroupjjr

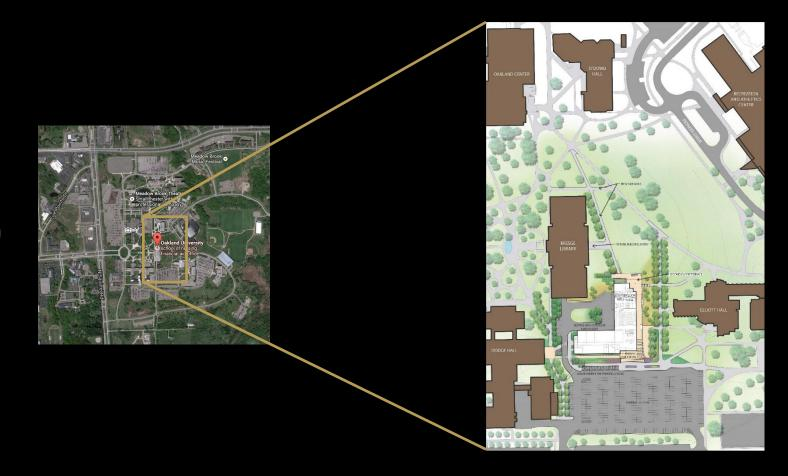
construction walbridge aldinger company
```

location





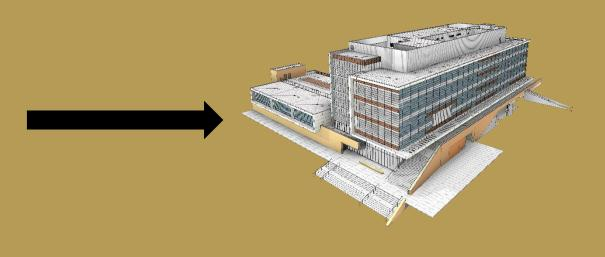
location





program of the building





concept

SECS Mission

In carrying out its mission the school will address the needs of the automotive and related industries in southeast Michigan for the:

- Education of engineers and computer scientists,
- Development of research programs and
- Fulfillment of the demands for professional service.

concept

If GM had kept up with technology like the computer industry has, we would all be driving \$25 cars that got 1,000 MPG.

Bill Gates


Read more at http://www.brainyquote.com/quotes/quotes/b/billgates389269.html#baOwi0zo3fVrzdpZ.99


concept

Paving the Road to Progress



spaces of interest







design criteria

paths clearly laid out building as stop on the road campus safety minimize light to surroundings

 $LPD = 0.16 W/ft^2$


LZ2 moderate ambient light trespass criteria

 $E_h = 3 lux pre-curfew$

= 1 lux post-curfew

 $E_v = N/A$










building lobby + atrium auditorium exterior walkway project labs concept







design criteria

paths clearly laid out architecture accented in clean lines points of higher traffic brighter points of respite with perimeter light

 $LPD = 1.23 W/ft^2$

Day

 $E_{h} = 100 \, lux$

 $E_v = 50 \text{ lux}$

Night


 $E_h = 50 \text{ lux}$

 $E_v = 20 lux$















building |

concept

exterior walkway

lobby + atrium

auditorium


project labs

questions























race track

learn from the achievements of others



show room

let the world see your own achievements



crash testing

test your ideas against others




design criteria

focus on the center perimeter highlighted rhythm + movement

LPD = 1.24 W/ft² E_h = 300 lux E_v = 75 lux


race track













design criteria

high-end feeling space versatile focused

LPD = 1.24 W/ft² E_h = 300 lux E_v = 75 lux

show room

















design criteria

focus on the center light falls off at edges the interaction of ideas

LPD = 1.24 W/ft² $E_h = 300 \text{ lux}$ $E_v = 75 \text{ lux}$

crash testing








auditorium







building | concept | exterior walkway | lobby + atrium | auditorium | project labs | questions



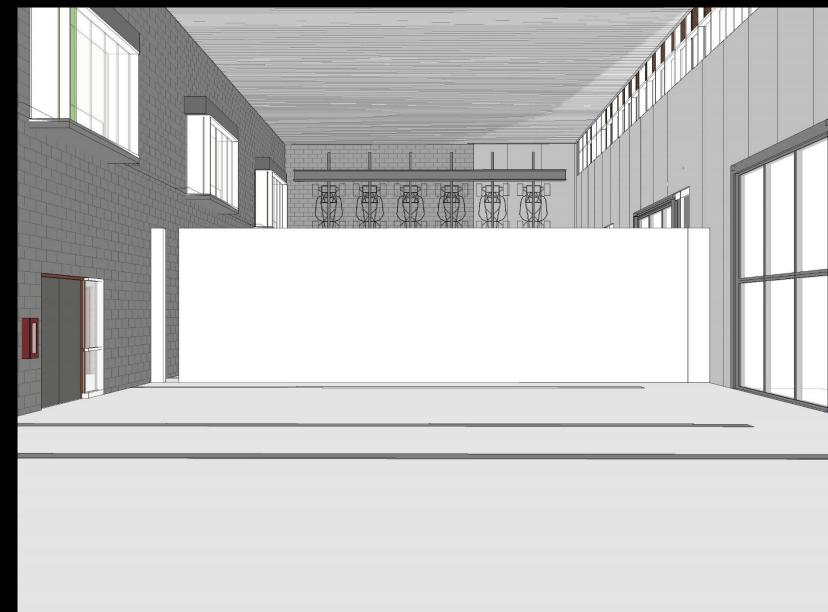


design criteria

starting gate of ideas very intensive task oriented shop + show room mix stylized industrial feel

LPD = 1.4 W/ft² $E_h = 1000 lux$ $E_v = 500 lux$







building | concept | exterior walkway | lobby + atrium | auditorium | project labs | questions









concept

Paving the Road to Progress









questions

special thanks to

SmithGroupJJR for all models and images used

shawn good (advisor)

richard mistrick

All of those that came here to critique today



appendix | design criteria

E_h (lux)

Task

LZ2 Moderate Ambient Light

Café and Seating

Reading + Writing

AV + Notes Circulation | AV

Whiteboard w/ Presenter

Circulation | All other

Classrooms | Shops

Reading + Writing

building

Task

Task

exterior

E_v (lux)

Pre-curfew	3					-	
Post-curfew	1					-	
lobby + atrium							
Space	Task			E _h (lux)	E _v (lux)	Avg:Min	

Space	Task	
South Lobby	Lobbies Circulation Building Entries Day	
	Lobbies Circulation Building Entries Night	

Stairs | High Activity

Cashiers

Dining Areas | Coffee Shops

Kitchens | Food Preparation

E_h (lux)

300

50

10

Eh (lux)

exterior walkway

1000

300

concept

- Lounges | Pleasure Reading
- 100 50

auditorium

- 50 20
- 3:1 3:1

2:1

1.5:1 (Table 12.6)

Avg:Min

3:1

2:1

5:1

10:1

Avg:Min

1.5:1 (Table 12.6)

1.5:1 (Table 12.6)

questions

project labs

Avg:Min

- 200 100 1.5:1 (Table 12.6) 100 50 2:1 100 3:1 30 500 200 1.5:1 (Table 12.6)
- 200
- 75

auditorium E_v (lux)

75

300

15

10

30

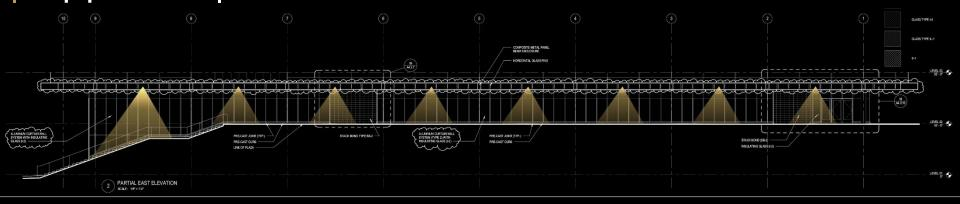
E_v (lux)

500

75

lobby + atrium

appendix | exterior









appendix | lobby + atrium













appendix | auditorium










appendix | project labs







building | concept | exterior walkway | lobby + atrium | auditorium | project labs | questions