HARRY RANSOM HUMANITIES RESEARCH CENTER

EXPANSION AND RENOVATION

THE UNIVERSITY OF TEXAS AT AUSTIN







SCHEMATIC LIGHTING DESIGN

MICHAEL ANTHONY LOMBARDI LIGHTING / ELECTRICAL OPTION DR. RICHARD MISTRICK, ADVISOR

THE HARRY RANSOM CENTER

46,360 Square Feet (Renovated First and Second Floors) Seven Above-Grade Floors and Basement

Originally Constricted 1972 Renovated 15 May 2001 - April 2003 \$9 Million Project Cost

Building Functions

Cultural Center Gallery Historic Archives Artifact Preservation Performance Center







THE ARCHIVES


The Ransom Center is home to one of the world's largest cultural archives, including:

36 Million Literary Manuscripts1 Million Rare Books5 Million PhotographsOver 100,000 Works of Art

The Gutenberg Bible (c. 1455)

- The World's First Photograph
- Artwork by Frida Kahlo and Diego Rivera

Manuscript collections of Ernest Hemmingway, T.S. Elliot, James Joyce and more







THE RENOVATION

Renovation scope includes entire first and second floor

Includes gallery, theatre, and archive library / reading spaces

Exterior covered overhangs were converted to interior circulation and lobby spaces with glass curtain walls



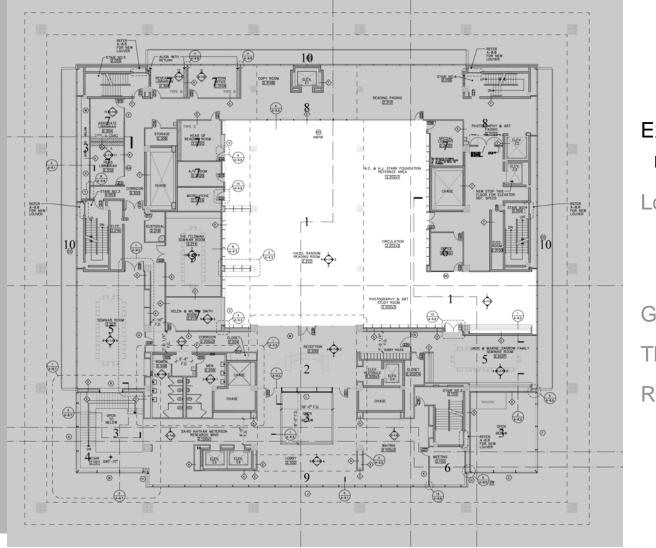
MICHAEL ANTHONY LOMBARDI

DESIGN OBJECTIVE

The Ransom Center archives are not only a valuable resource for scholars around the world; they are one of the world's most complete set of artifacts. Use light to reinforce the story told by these documents, journals, sketches, photographs and paintings. From the artists' first childhood strokes to their final pen marks, light should be used to reveal the cultural history of humanity and reinforce the architecture that protects its, from the moment they enter to their last step out the door...



DESIGN SCOPE



Exterior Façade/Canopy

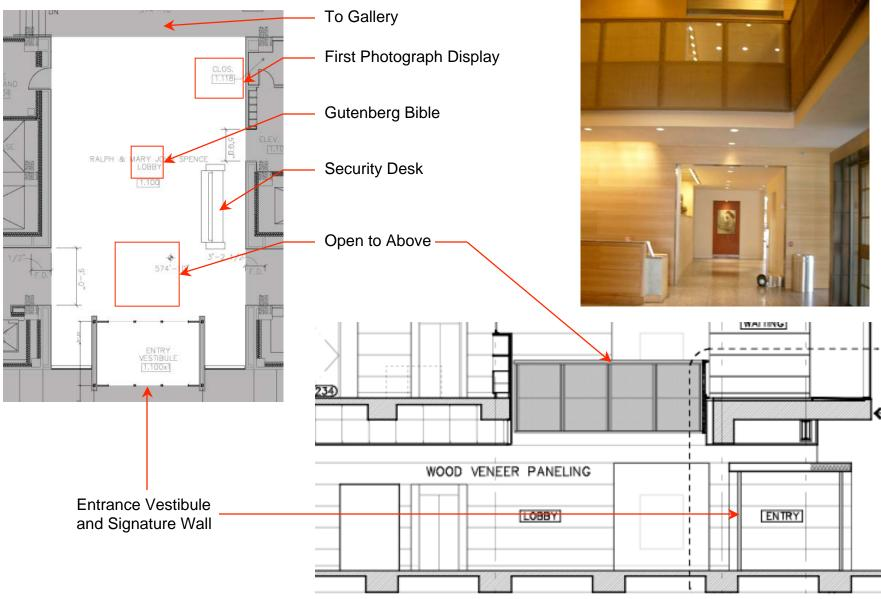
Lobby Entrance Lobby Corridors Stair Hall Theatre Lobby Gallery

Theatre

Reading Room

Harry Ransom Center Renovation MICHAEL ANTHONY LOMBARDI





Harry Ransom Center Renovation MICHAEL ANTHONY LOMBARDI

Design Goals

Create warm comfortable space that functions well for social gatherings

Highlight rich wood walls

Create a visually open space

Highlight the Gutenberg Bible Display case

Provide adequate illumination for security desk

Provide simple/logical building lighting control system at security desk

Reduce power density from 8.55 W/sq.ft to 1.3 W/ sq. ft per ASHRAE/IESNA 90.1-2004



Incandescent perimeter lights consume energy, burn out quickly, and produce reflections on wood walls

Glass donor plaque should be redesigned

Carefully select downlight locations



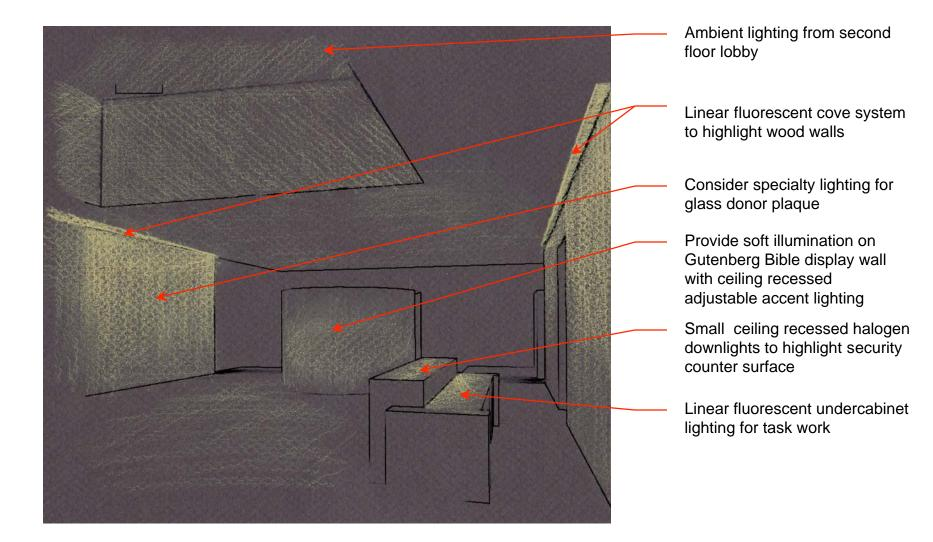







Harry Ransom Center Renovation MICHAEL ANTHONY LOMBARDI Sc

Schematic Design



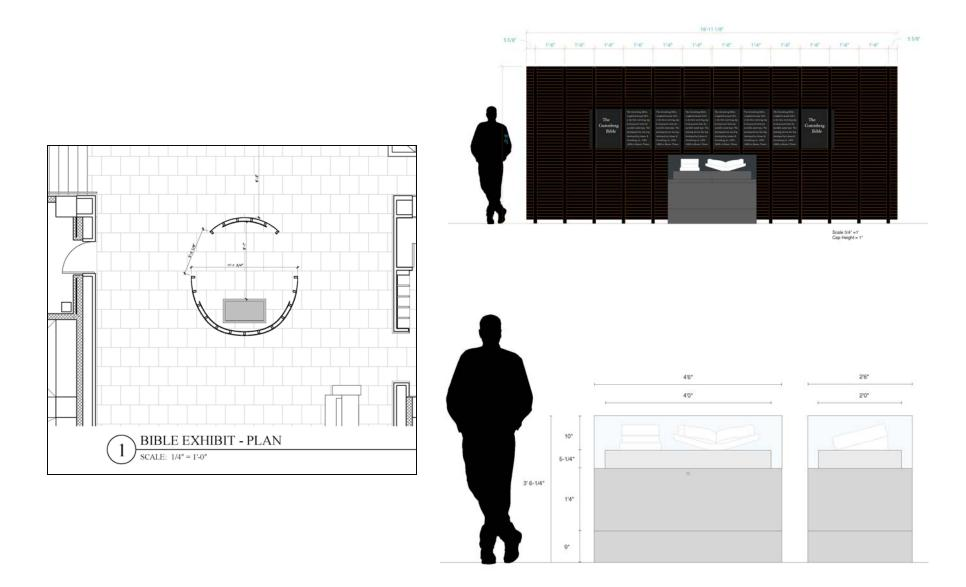
Schematic Design



Wall Grazing


Provide linear cove system with optics to evenly light wall from ceiling to floor

Gutenberg Bible Display



Harry Ransom Center Renovation MICHAEL ANTHONY LOMBARDI Sche

Gutenberg Bible Display





Gutenberg Bible Display


Ceiling recessed adjustable accents to highlight feature text. General ambient illumination to provide soft illumination on Bible text. Consider ceiling recessed adjustable accent lighting to highlight display.

First Photograph Display

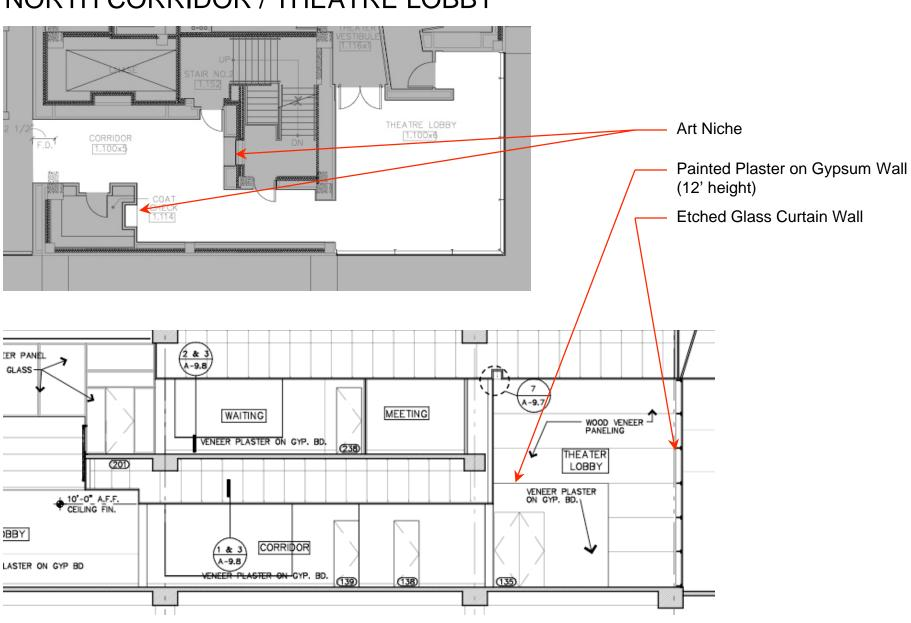


Harry Ransom Center Renovation MICHAEL ANTHONY LOMBARDI Schematic Lighting Design

First Photograph Display



Harry Ransom Center Renovation MICHAEL ANTHONY LOMBARDI Schema



Harry Ransom Center Renovation

MICHAEL ANTHONY LOMBARDI

First Photograph Display



Improving the Display Lighting

Maintain extremely low light levels to preserve the artifact

0.10 fc vertical on photograph 0.05 fc ambient

Consider alternative lighting systems

Low wattage halogen track fixtures with UV shields located above case window; will allow flexible on-site aiming

Fiber optic system to provide non-directional, glare-free ambient lighting in display case

LED system to provide glare free diffuse ambient light from multiple locations within case

Improving the Design



Replace incandescent perimeter lighting



Highlight sculptures



Hide accent light and soften scallop pattern

Harry Ransom Center Renovation MICHAEL ANTHONY LOMBARDI Schematic

Design Goals

Create simple lighting system that compliments the building's architecture

Highlight display artwork and sculpture

Create a relaxing environment for social gathering

Illuminate the etched glass curtain wall

Reduce power density from 7.93 W/sq.ft. to 1.2 W/sq.ft per ASHRAE/IESNA 90.1-2004



Schematic Design

Ceiling recessed downlights for general hallway lighting

Highlight sculptures with recessed accent lights or track system

Provide valance for incandescent strip lights with halogen accent light to highlight artwork

Theatre lobby beyond

Etched Glass Curtain Wall Highlight etched glass windows with dynamic white LED lighting (refer to exterior renderings)

Linear fluorescent track system to highlight wood walls in theatre lobby (refer to main lobby cove system)

Adjustable halogen accent to highlight painting Festoon lamps to provide ambient lighting

Schematic Design

Schematic Design



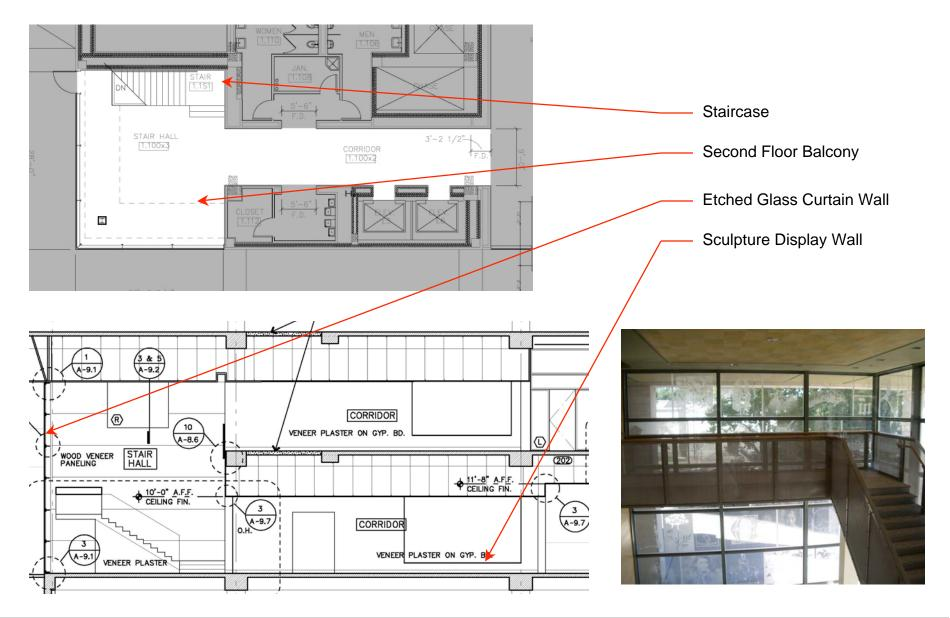


Adjustable flangeless accent fixtures

or

Adjustable track lighting





Harry Ransom Center Renovation

MICHAEL ANTHONY LOMBARDI

Design Goals

Create simple lighting system that compliments the building's architecture

Highlight display artwork and sculpture

Create a relaxing environment for social gathering


Illuminate the etched glass curtain wall

Improve upon elevator threshold lighting

Reduce power density to 1.2 W/sq.ft. Per ASHRAE/IESNA 90.1-2004



Addressing Issues



Schematic Design

Ceiling recessed downlights for general hallway lighting

Highlight sculptures with recessed accent lights or track system

Glowing white LED panel with color shift to signal elevator arrival

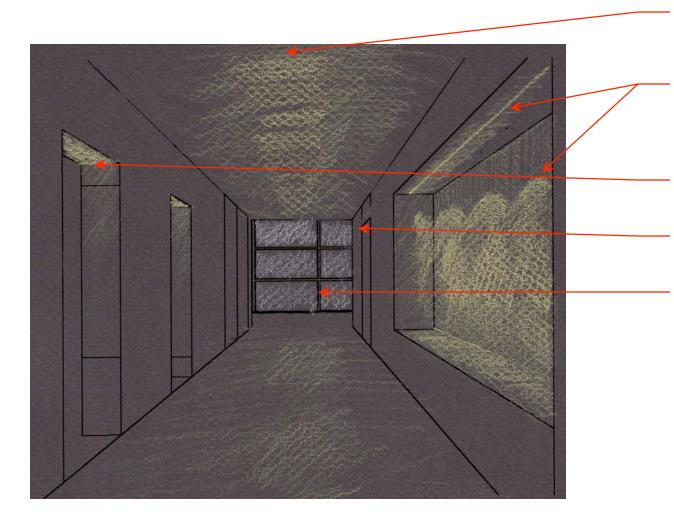
Stair Hall beyond

Etched Glass Curtain Wall Highlight etched glass windows with dynamic white LED lighting (refer to exterior renderings)

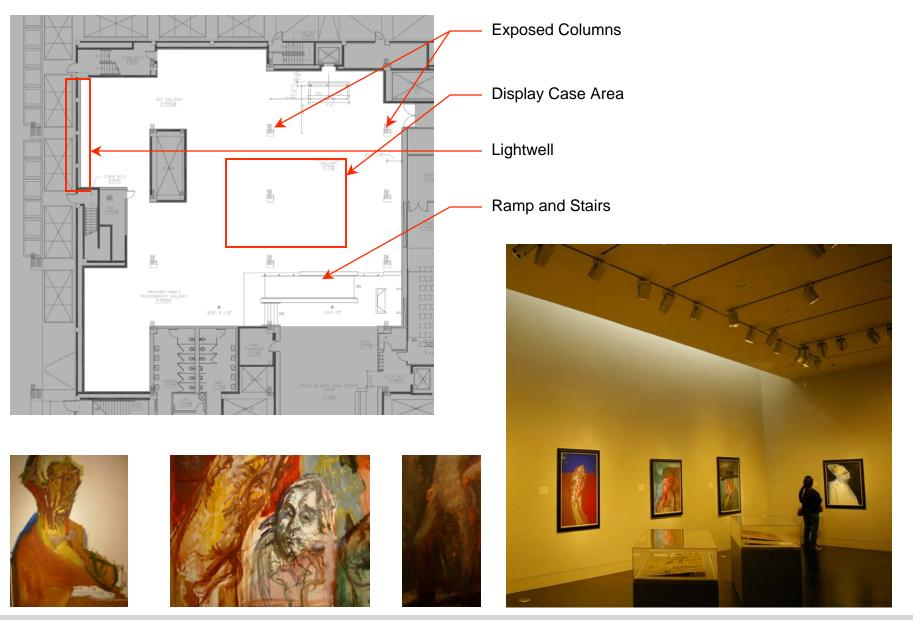
Beyond

Recessed floor uplights to highlight underside of feature staircase

Linear fluorescent track system to highlight wood walls in theatre lobby (refer to main lobby cove system)



GALLERY



Harry Ransom Center Renovation

MICHAEL ANTHONY LOMBARDI

GALLERY

Design Objective

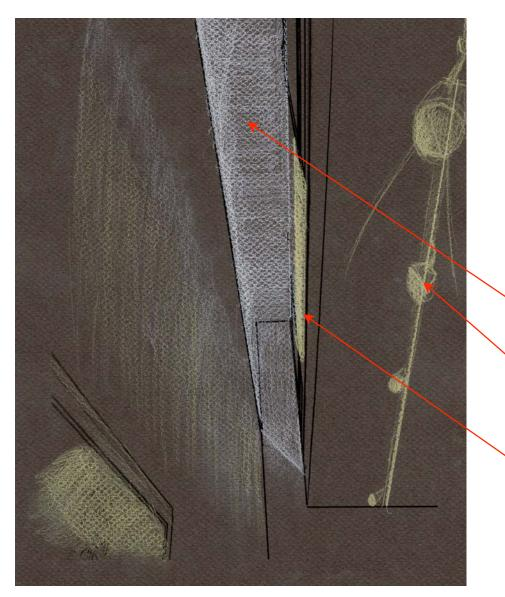


Provide a comprehensive redesign of the gallery ceiling structure

- Reinforce the building's strong exterior presence
- Reduce ceiling clutter
- Tuck monopoint accent fixtures into ceiling
- Integrate emergency lighting into accent system



GALLERY



Lightwell Concept



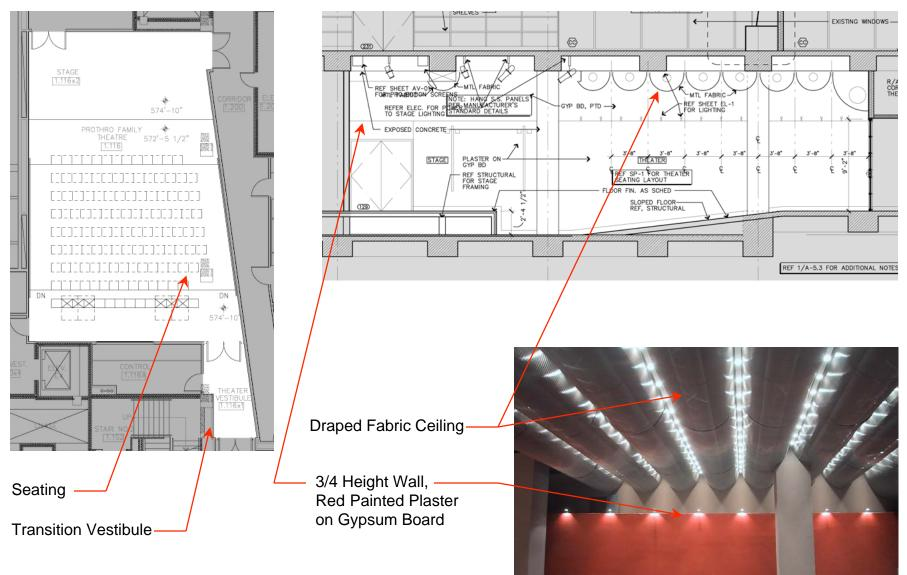
Indirect daylight from second floor windows

Recessed track or monopoint system to provide flexible lighting for artwork

Surface mounted or recessed linear fluorescent fixture with asymmetric distribution to supplement daylight during dark hours. Consider photosensor control.

Harry Ransom Center Renovation MICHAEL ANTHONY LOMBARDI Sche

THEATRE




THEATRE

Provide a low maintenance lighting system

Reduce energy consumption

Create rhythmic visual interest for guests before shows and during intermissions

Design Objective





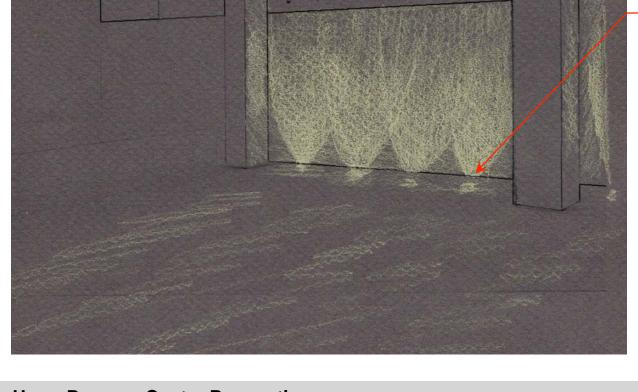
THEATRE

Schematic Design

 Fluorescent cove system for ambient light


Supplement cove lighting with recessed downlights

Asymmetric floor recessed uplights to create rhythmic feel on red feature wall

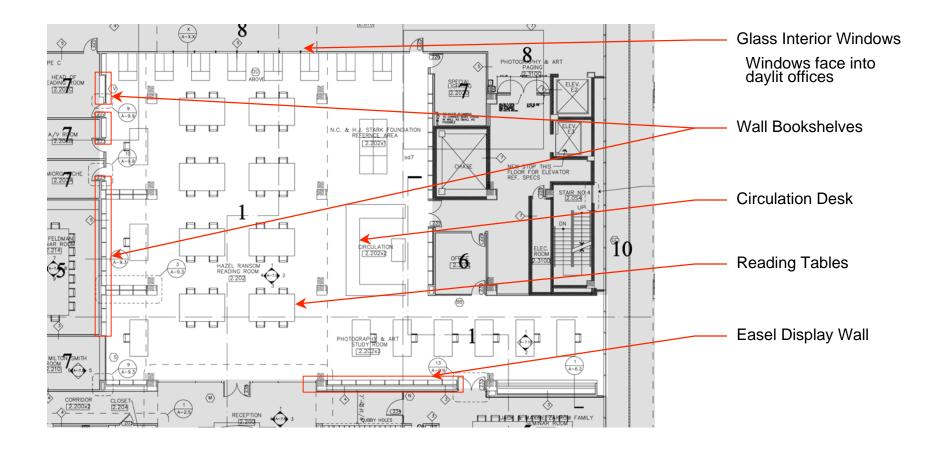


Harry Ransom Center Renovation MICHAEL ANTHONY LOMBARDI

READING ROOM



READING ROOM



READING ROOM

Schematic Design



Linear fluorescent cove or surface mount asymmetric fixture to highlight wood ceilings and provide glare-free ambient lighting. Consider implementing dimming controls.

Daylight penetration from high interior windows facing daylit perimeter offices.

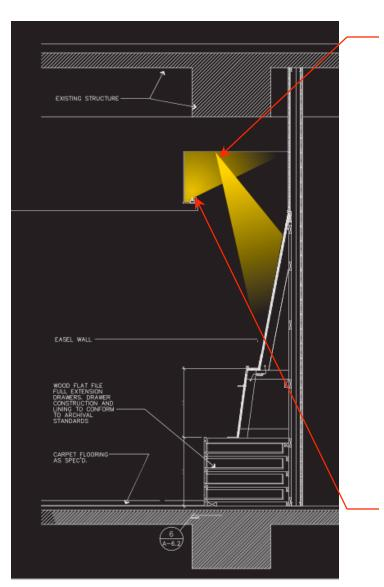
Consider mounting sconces on columns to provide visual interest.

Ceiling recessed fluorescent lighting with asymmetric distribution to light perimeter stacks.

Provide individually controlled table lamps for reading tables.

READING ROOM

Easel Wall Detail



Recessed track system to accent the temporary display of artifacts on easel wall. Allow for dimming.

The easel wall is used to temporarily display artifacts requested in advance from patrons of the Ransom Center Library and Archives.

A user friendly dimming system should be provided for observers to temporarily illuminate the artifacts as well as adjust the cove system lighting.



Linear fluorescent cove to provide general illumination for easel wall and visually open the reading room space. Allow for dimming.

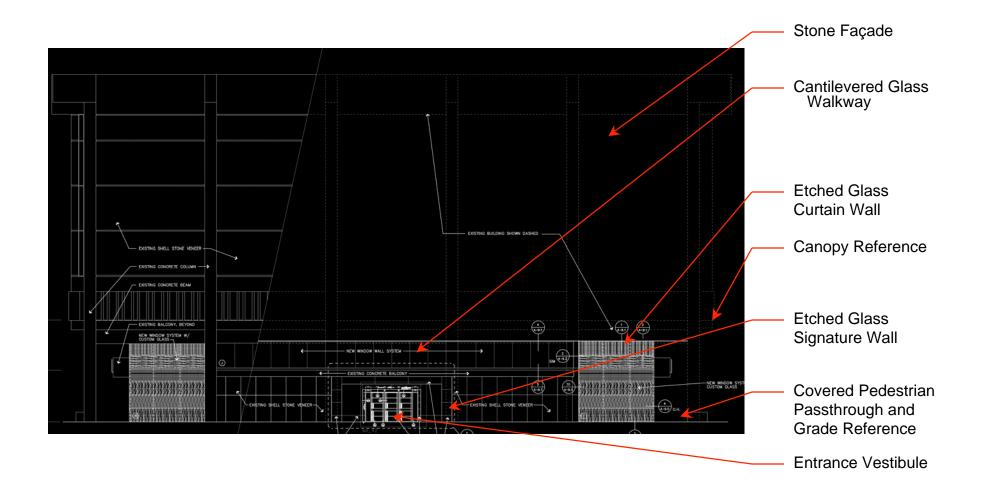





Harry Ransom Center Renovation

MICHAEL ANTHONY LOMBARD







The Ransom Center entrance features an etched glass "signature wall." The signature of each artist in the Ransom Center collections is incorporated into the glazing.





Each rectangle represents a piece of the Ransom Center collections. During the day intriguing shadows of the collections are cast onto the interior lobby floors and walls.

Harry Ransom Center Renovation

MICHAEL ANTHONY LOMBARDI

Design Concept


Bring the Ransom Center archives "outside" the building

Reduce scallop patterns on exterior façade

Draw people to the etched glass walls and building entrance

Create a more comfortable plaza night setting







Canopy and Façade

Recessed exterior grade downlights to provide soft pads of light under building canopy walkway.

White LED striplights intergraded into curtain wall frame to provide dynamic illumination of the etched glass images.

Façade illumination - option 1

Recessed linear fluorescent cove to graze stone wall.

Entrance "signature wall" illuminated with color changing LED system to draw visitors to entrance.

Harry Ransom Center Renovation MICHAEL ANTHONY LOMBARDI



Canopy and Façade

Recessed exterior grade downlights to provide soft pads of light under building canopy walkway.

White LED striplights intergraded into curtain wall frame to provide dynamic illumination of the etched glass images.

Entrance "signature wall" illuminated with color changing LED system to draw visitors to entrance.

Façade illumination - option 2

In-grade recessed lighting with asymmetric distribution to provide scallop effect on façade.

Plaza and Facade




Harry Ransom Center Renovation MICHAEL ANTHONY LOMBARDI Schematic Lighting Design

Entrance




Harry Ransom Center Renovation MICHAEL ANTHONY LOMBARDI

Color Changing Signature Wall




Color Changing Signature Wall



Harry Ransom Center Renovation MICHAEL ANTHONY LOMBARDI Schematic Lighting Design

Etched glass wall



Graze etched glass windows with light

Redesign framing system to incorporate white LEDs

LED Façade Lighting



Questions?

Harry Ransom Center Renovation MICHAEL ANTHONY LOMBARDI