

# WEST VILLAGE COMMONS



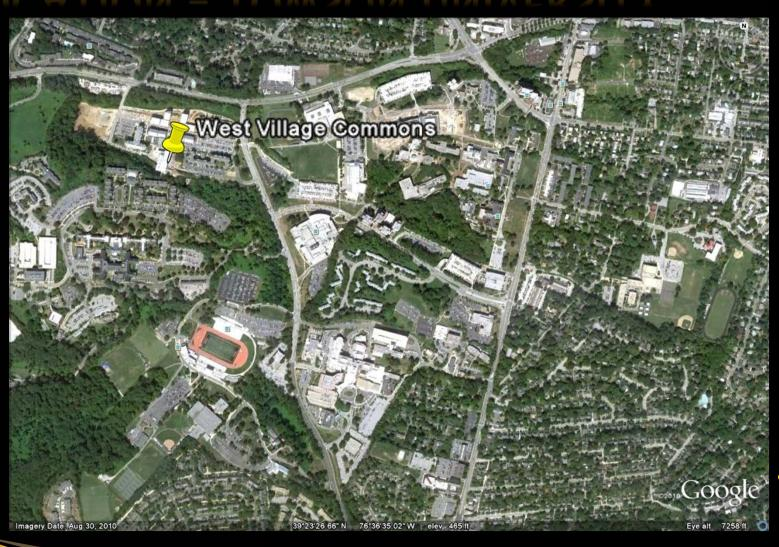
Patrick M. Morgan | December 6, 2010 Advisor: Dr. Richard Mistrick

#### OUTLINE

- Location
- Building Statistics
- Towson Vision
- Building Spaces
  - Grand Stair
  - Roof Terrace
  - Study Lounge
  - HRL Office
  - Multi-Purpose Room



#### LOCATION - TOWSON UNIVERSITY



## LOCATION – WEST VILLAGE





#### **BUILDING STATISTICS**

Size: 86,339 sq. ft.

**Main Function:** 

**University Commons Building** 

Levels Above Grade: 4

Cost: \$30,528,000

**Construction Dates:** 

July 15, 2009 to May 31, 2011

Minimum Silver LEED Rating



## BUILDING STATISTICS

#### **Design Team**

Architect:

**GWWO Inc./Architects** 

• Construction Manager:

**Barton Malow** 

Landscape Architect:

Mahan Rykiel Assoc.

• Lighting Designer:

Bruce Dunlop Lighting Design, LCC



## THE TOWSON VISION

#### Master Plan Guiding Principles:

- Define Clear Edges and Centers
- Develop a Sustainable Campus





## THE TOWSON VISION

#### Master Plan Guiding Principles:

- Define Clear Edges and Centers
- Develop a Sustainable Campus

#### Student Life:

- Increase on-campus housing and physical connections to create a more "walkable" and active campus.
- Provide more outdoor recreation and green space





Definable

**Spacious** 

Definable

**Spacious** 

Definable

Sustainable

**Spacious** 

Definable


Sustainable

Give Students a Reason to Live on Campus!

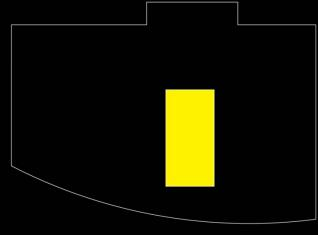
### BUILDING SPACES

- Grand Staircase
- Roof Terrace
- Study Lounge
- HRL Office
- Multi-Purpose Room



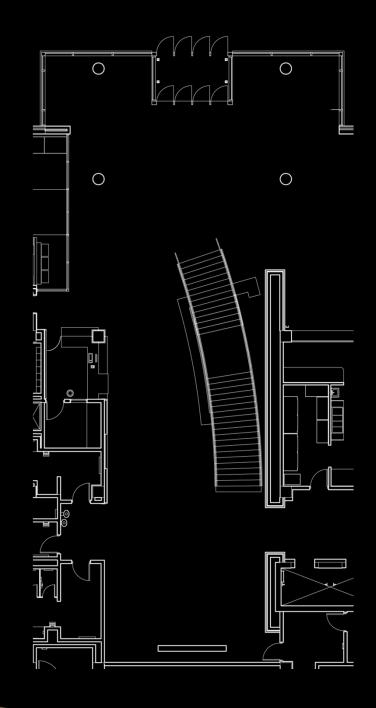


Level 1

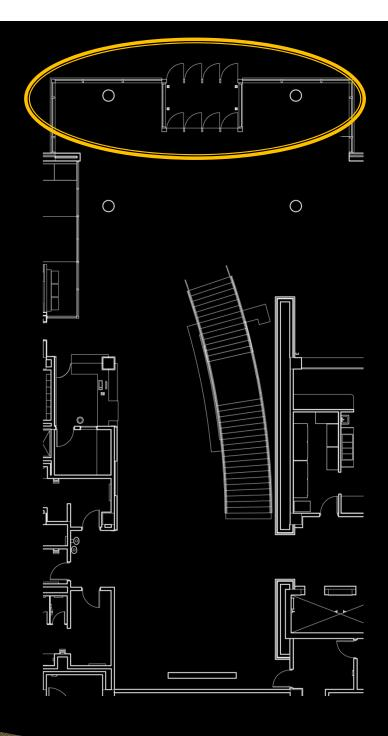


Level 2

- Appearance
  - Daylight
  - Stone
  - Wood
- Focus
- Uniformity

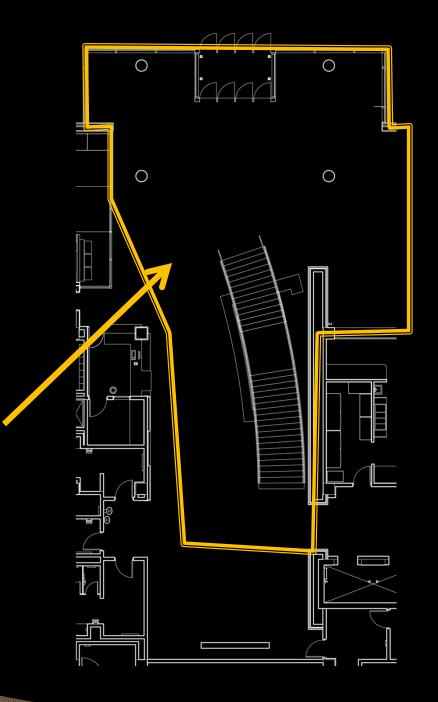


- Appearance
  - Daylight
  - Stone
  - Wood
- Focus
- Uniformity



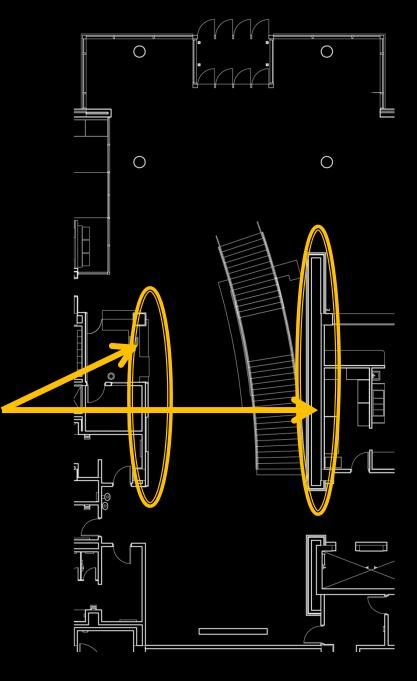
- Appearance
  - Daylight
  - Stone
  - Wood
- Focus
- Uniformity



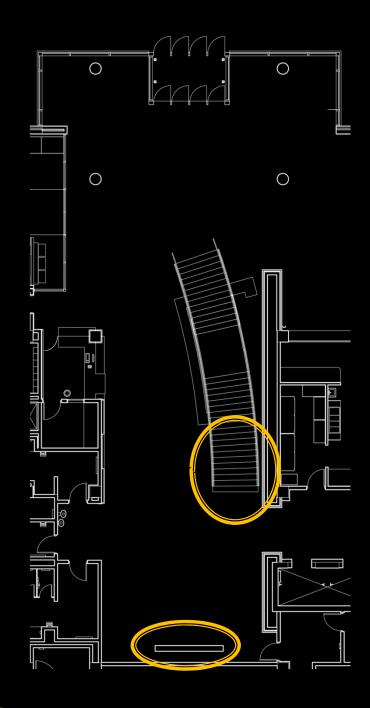


- Appearance
  - Daylight
  - Stone
  - Wood
- Focus
- Uniformity

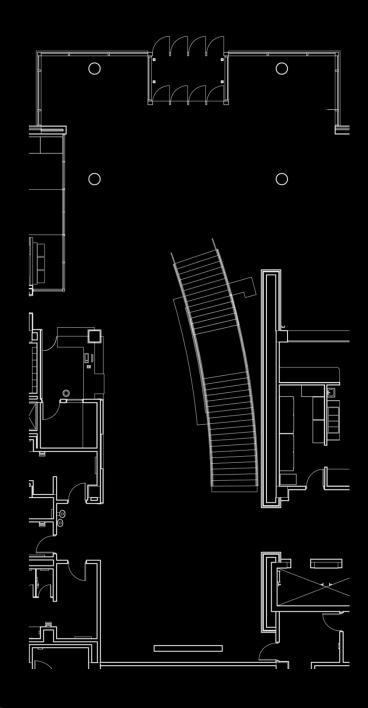




- Appearance
- Focus
  - Seating Area
  - Media Wall
- Uniformity




- Appearance
- Focus
- Uniformity
  - Safety



#### Lighting Techniques

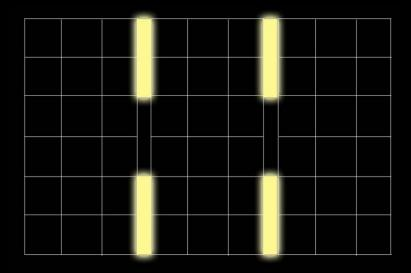


Wall Grazing



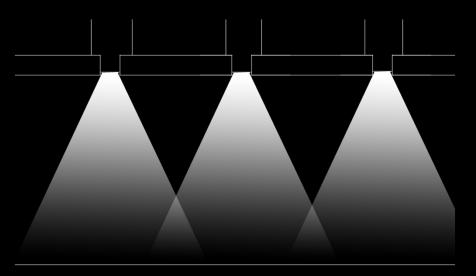
Stair Lighting

#### Lighting Techniques




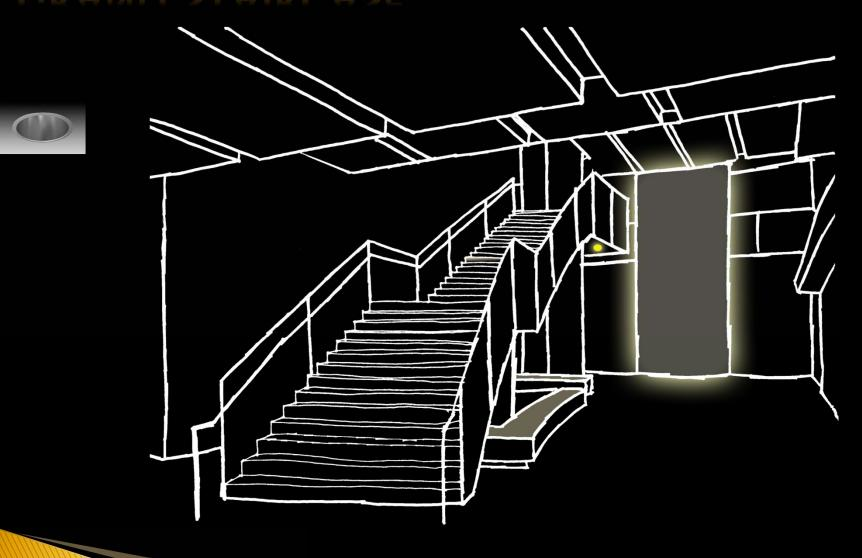
Compliments Northern Daylight


Daylight Representation Through Cloud Ceiling

















## BUILDING SPACES

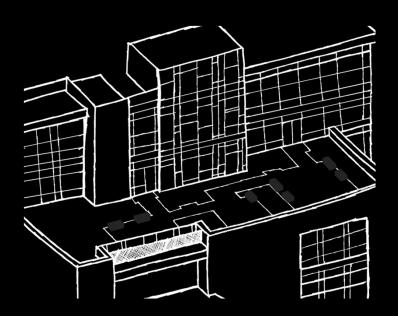
- Grand Staircase
- Roof Terrace
- Study Lounge
- HRL Office
- Multi-Purpose Room

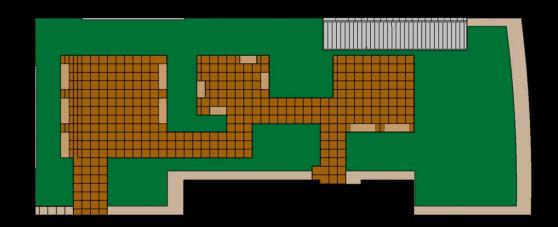




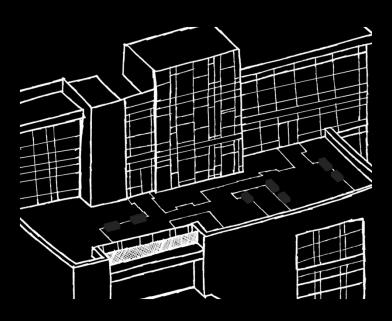
Level 3


- Character
  - Signature Space
- Relaxing
- "The Student Spot"

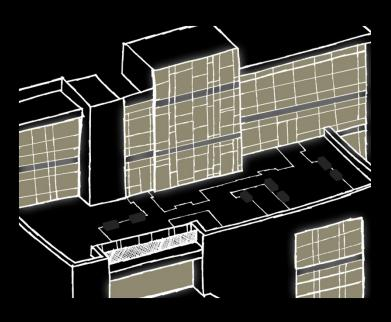





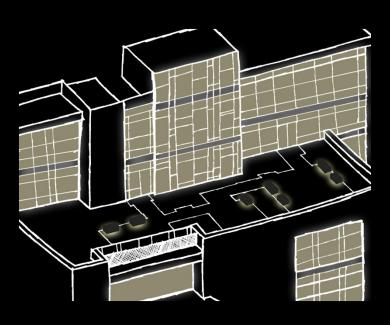






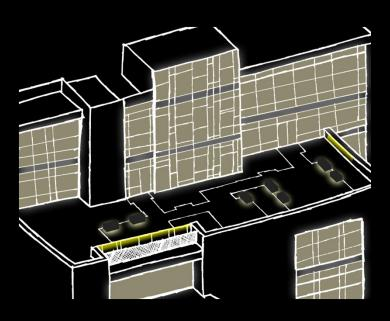








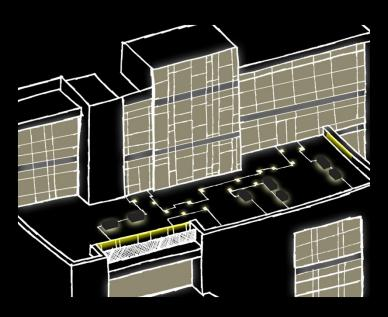



















#### **BUILDING SPACES**

- Grand Staircase
- Roof Terrace
- Study Lounge
- HRL Office
- Multi-Purpose Room

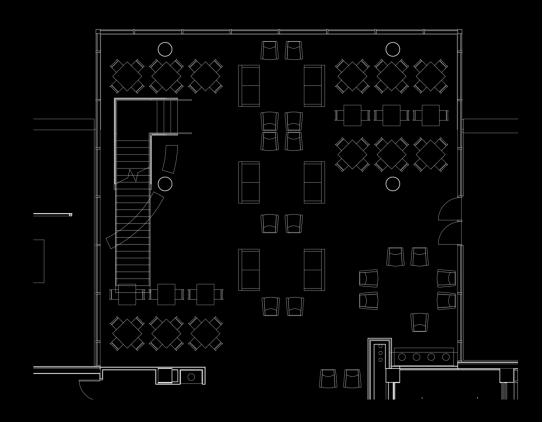





Level 3/4

## STUDY LOUNGE

- Daylight
  - Clear Glazing
  - Translucent Glazing
- Psychological Impression
  - Relaxed
  - Active
- "The Study Destination"




### STUDY LOUNGE - RELAXED

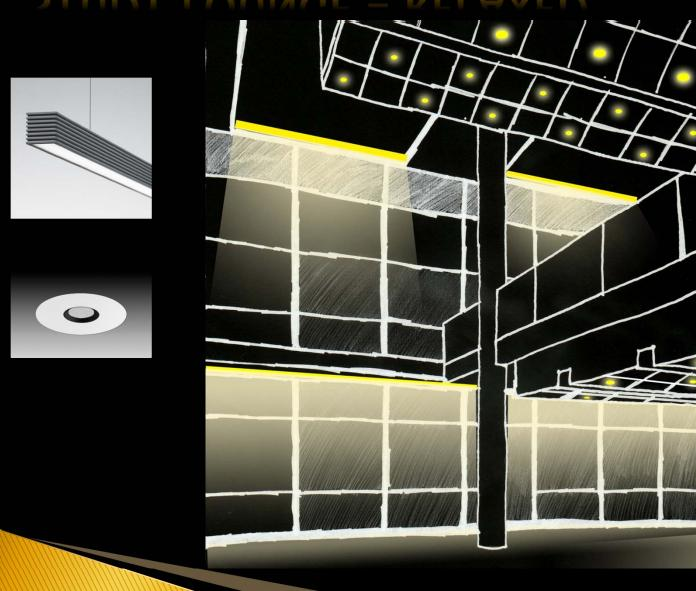


### STUDY LOUNGE - RELAXED






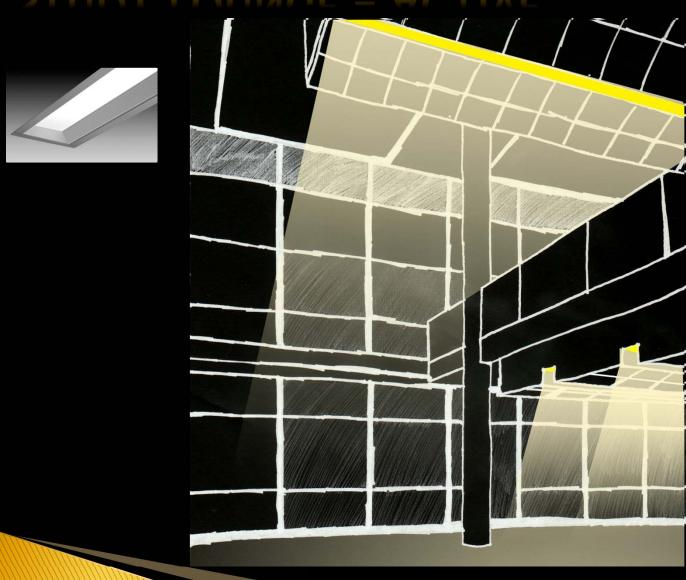
### STUDY LOUNGE - RELAXED




### STUDY LOUNGE - ACTIVE




## STUDY LOUNGE - ACTIVE



### STUDY LOUNGE - AFTER HOURS



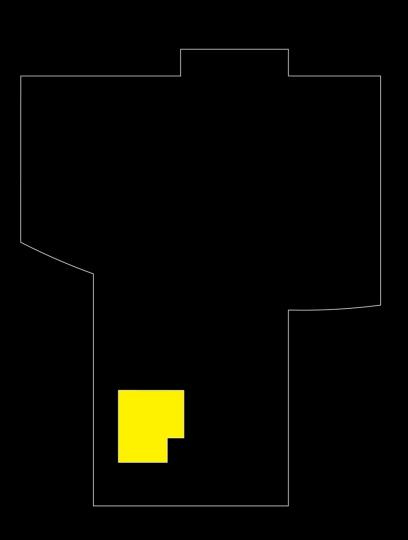
### STUDY LOUNGE - AFTER HOURS



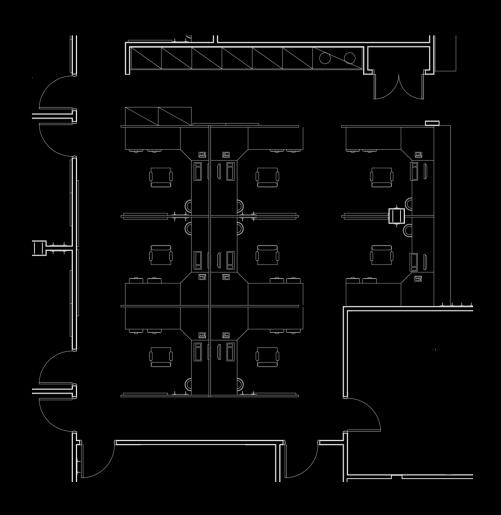
## BUILDING SPACES

- Grand Staircase
- Roof Terrace
- Study Lounge
- HRL Office
- Multi-Purpose Room

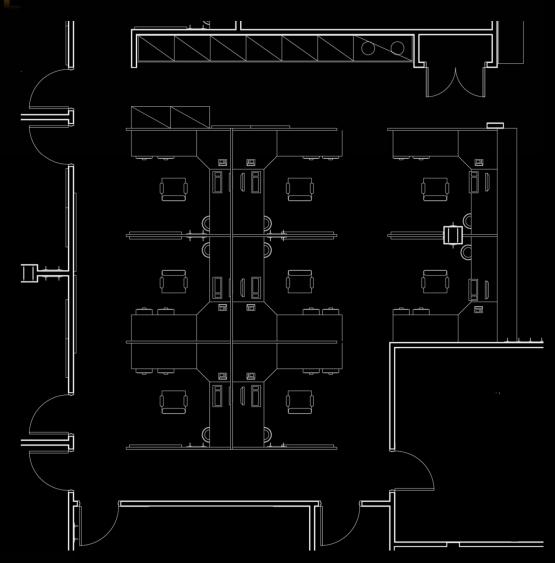


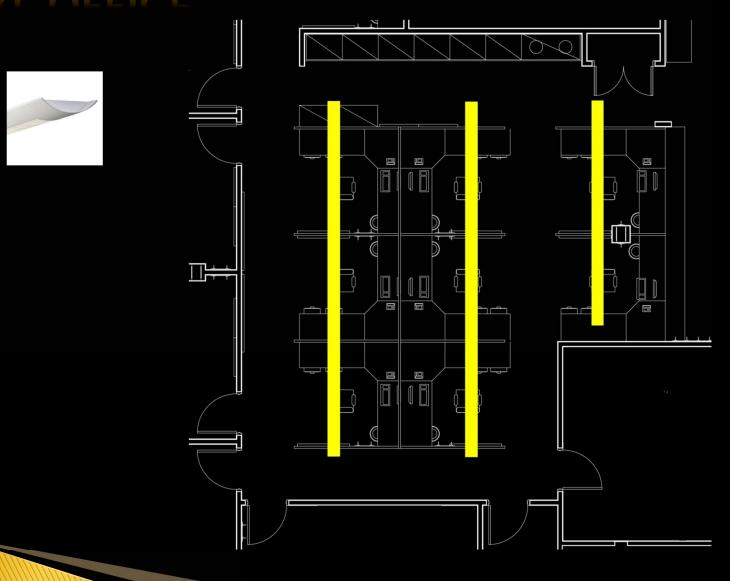


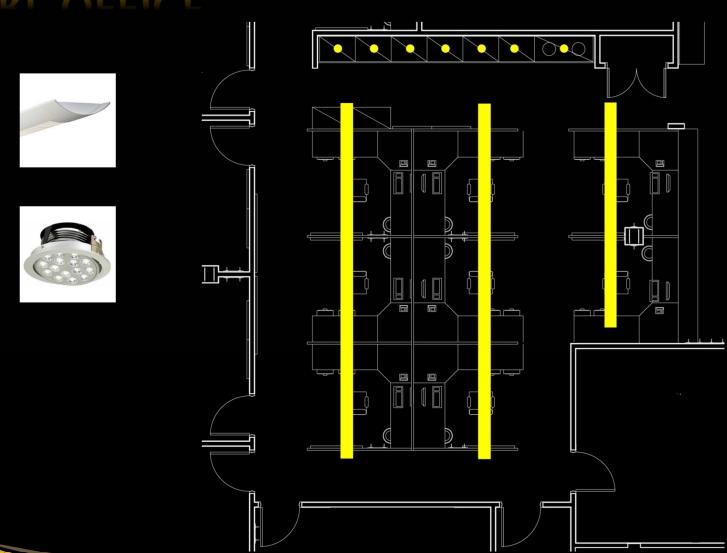
- Efficient
  - Uniform
  - Illuminance 50 fc
- Productive
  - VDT Use
  - No Direct Glare
- Spacious
  - No Exterior Windows

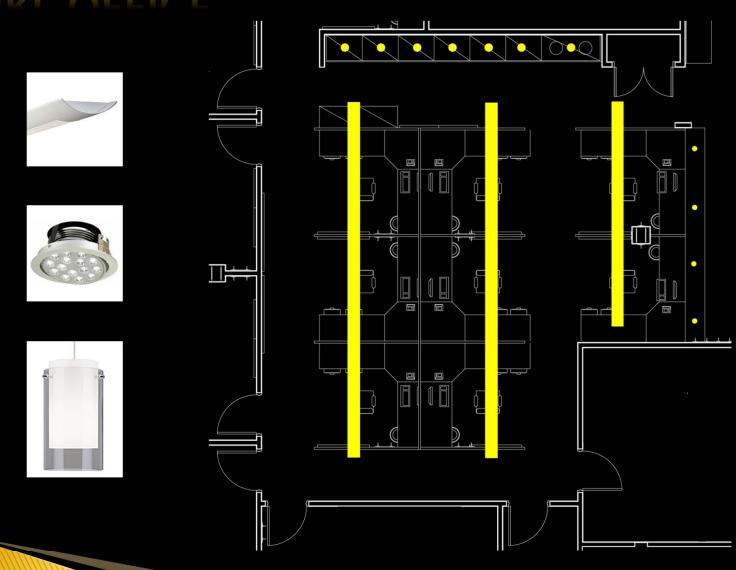













## **BUILDING SPACES**

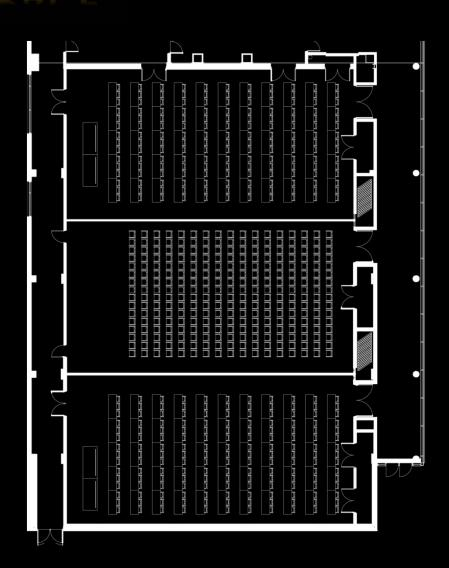
- Grand Staircase
- Roof Terrace
- Study Lounge
- HRL Office
- Multi-Purpose Room





### 3 Schematics

- Flexible
  - Lecture
  - Ballroom
- Refined
  - Appearance
- Spacious
  - 3 Individual Lecture Halls



### Schematic 1

- Cove Lighting
- Perimeter

### **Benefits**

- Flexible
- Easy to see pathways

### **Drawbacks**



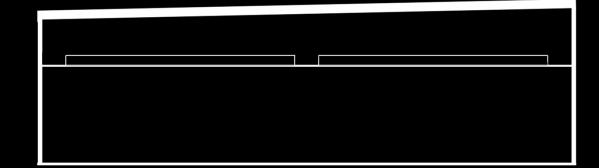
### Schematic 1

- Cove Lighting
- Perimeter

### **Benefits**

- Flexible
- Easy to see pathways

#### **Drawbacks**




### Schematic 1

- Cove Lighting
- Perimeter

### **Benefits**

- Flexible
- Easy to see pathways

#### **Drawbacks**





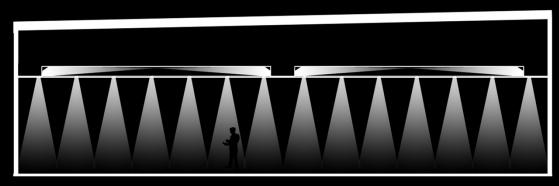
### Schematic 1

- Cove Lighting
- Perimeter

### **Benefits**

- Flexible
- Easy to see pathways

#### **Drawbacks**







### Schematic 2

Decorative Pendant

### **Benefits**

Elegant

- Site Lines
- Cost



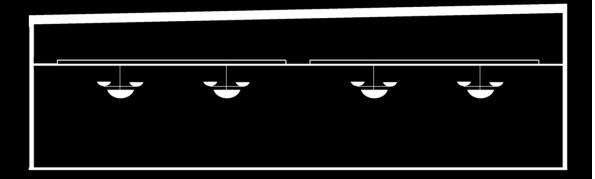
### **Schematic 2**

Decorative Pendant

### **Benefits**

Elegant

- Site Lines
- Cost






### **Schematic 2**

Decorative Pendant

### **Benefits**

Elegant

- Site Lines
- Cost





#### **Schematic 3**

Direct

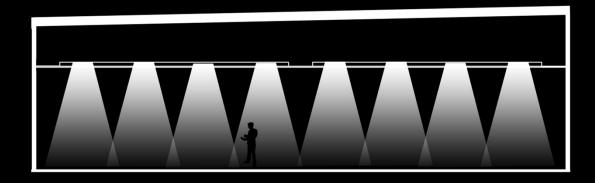
### **Benefits**

- Site Lines
- Uniformity

- Glare Possibilities
- Does not Enhance Space

### Schematic 3

Direct



### **Benefits**

- Site Lines
- Uniformity

- Glare Possibilities
- Does not Enhance Space





**QUESTIONS?**