

## BUILDING INFORMATION MODELING PROJECT EXECUTION PLAN

Elementary School Reading, Pennsylvania

> *Authors*: Alex Byard Brian LaChance

*Contributors*: Pat Allen Rachel Barrow Melanie Fonner Brad Frederick Mike Palmer

Issue #1 14 September 2012

## **BIM PROJECT EXECUTION PLAN**

FOR

# **Elementary School**

DEVELOPED BY



# TABLE OF CONTENTS

SECTION A: BIM Project Execution Plan Overview	3
SECTION B: Project Information	4
SECTION C: Key Project Contacts	5
SECTION D: Project Goals / BIM Uses	6
SECTION E: Organizational Roles / Staffing	7
SECTION F: BIM Process Design	8
SECTION G: BIM Information Exchanges	9
SECTION I: Collaboration Procedures	11
SECTION M: Project Deliverables	16
SECTION N: Lessons Learned	16
SECTION O: Attachments	16



## SECTION A: BIM PROJECT EXECUTION PLAN OVERVIEW

#### 1. REASON FOR BIM PROJECT EXECUTION PLAN:

This BIM Project Execution Plan is a working document that guides our team's decision making process. It defines our goals and objectives and is in accordance with the AEI Competition requirements. This text will help us successfully implement Building Information Modeling (BIM) on this Elementary School project. BIM will help foster collaboration during all planning and engineering phases of this project. The methods through which BIM will be executed are described in this document, especially the interaction between the four engineering disciplines and plethora of technological applications.

#### 2. MISSION STATEMENT FOR PROJECT

The mission for this project is to engineer an Elementary School to meet the needs of both the school district and community. The building design must address safety, functionality, and sustainability. These criteria must be met while providing the most cost-efficient building over its lifecycle. To achieve these goals, all building systems must be seamlessly integrated.



# **SECTION B: PROJECT INFORMATION**

- 1. **PROJECT OWNER**: Reading School District
- 2. **PROJECT NAME**: Elementary School
- **3. PROJECT LOCATION AND ADDRESS**: Intersection of 13<sup>th</sup> and Park Streets in Reading, Pennsylvania, USA 40<sup>o</sup>20'30''N 75<sup>o</sup>55'35''W
- 4. CONTRACT TYPE / DELIVERY METHOD: TBD / TBD
- 5. BRIEF PROJECT DESCRIPTION: Three-story elementary school with state-of-the-art classrooms; special education classrooms; library, gymnasium, swimming pool, and additional recreational facilities
- 6. ADDITIONAL PROJECT INFORMATION: High performance and energy efficient; security; safety; durability; functionality; adaptability; community connections focus

7. PROJECT SCHEDULE / PHASES / MILESTONES:	7.	<b>PROJECT SCHEDULE</b>	PHASES / MILESTONES:
--	----	-------------------------	----------------------

Project Phase	Start Date	Completion Date
Presentation #1	29 August 2012	14 September 2012
Presentation #2	15 September 2012	3 October 2012
Presentation #3	4 October 2012	24 October 2012
Proposal Presentation	25 October 2012	12 November 2012
Written Submission	13 November 2012	22 February 2013
Final Presentation	25 February 2013	3-5 April 2013

Table 1 Project Milestones



# **SECTION C: KEY PROJECT CONTACTS**

Role	Contact Name	Location	Email	Phone Number
Structural Engineer	Pat Allen	333 Sackett Building	pja5048@psu.edu	304.669.9732
Lighting/Electrical Engineer	Rachel Barrow	333 Sackett Building	rmb5266@psu.edu	757.646.8057
Construction Manager	Alex Byard	333 Sackett Building	awb5154@psu.edu	484.356.3775
Mechanical Engineer	Melanie Fonner	333 Sackett Building	maf1022@psu.edu	412.952.5050
Structural Engineer	Brad Frederick	333 Sackett Building	bsf5038@psu.edu	814.331.9105
Construction Manager	Brian LaChance	333 Sackett Building	bml5082@psu.edu	610.717.7836
Mechanical Engineer	Mike Palmer	333 Sackett Building	amp5439@psu.edu	410.236.0679
Architectural Engineering Professor / Engineering Faculty Consultant	M. Kevin Parfitt	206 Engineering Unit A	mkp@psu.edu	814.865.6394
Architectural Engineering Professor / Architecture Faculty Consultant	Bob Holland	204 Engineering Unit A	rholland@engr.psu.edu	814.865.6394
Teaching Assistant	Ryan Solnosky	203 Engineering Unit A	rls5008@psu.edu	814.865.6786
Construction Management Advisor	Craig Dubler		crd137@psu.edu	814.865.6394
Structural Engineering Advisor				814.865.6394
Mechanical Engineering Advisor	Jelena Srebric	222 Engineering Unit A	jsrebric@psu.edu	814.865.6394
Lighting Electrical Advisor				814.865.6394

Table 2 Project Contacts



# SECTION D: PROJECT GOALS / BIM USES

## 1. MAJOR BIM GOALS / OBJECTIVES:

PRIORITY	GOAL DESCRIPTION	POTENTIAL BIM USES
High	Engineering integration through multi-disciplinary collaboration	Design Reviews
High	Whole-building constructability and operation	3D Coordination
High	Fluid transfer and comprehension of information	Phase Planning
High	Short term and lifecycle cost benefits	Cost Estimation
High	LEED certification	Sustainability Evaluation

Table 3 BIM Goals

#### 2. BIM USE ANALYSIS WORKSHEET: See Section G

#### 3. BIM USES:

Х	DESIGN
-	Design Authoring
Х	Design Review
Х	3D Coordination
Х	Structural Analysis
X	Lighting Analysis
X	Energy Analysis
Х	Mechanical Analysis
Х	Sustainability (LEED) Evaluation
X	Code Validation
Х	Phase Planning (4D Modeling)
Х	Cost Estimation
Х	Existing Conditions Modeling
Х	Record Modeling
Х	Site Utilization Planning

Table 4 BIM Uses



# SECTION E: ORGANIZATIONAL ROLES / STAFFING

#### **BIM ROLES AND RESPONSIBILITIES:**

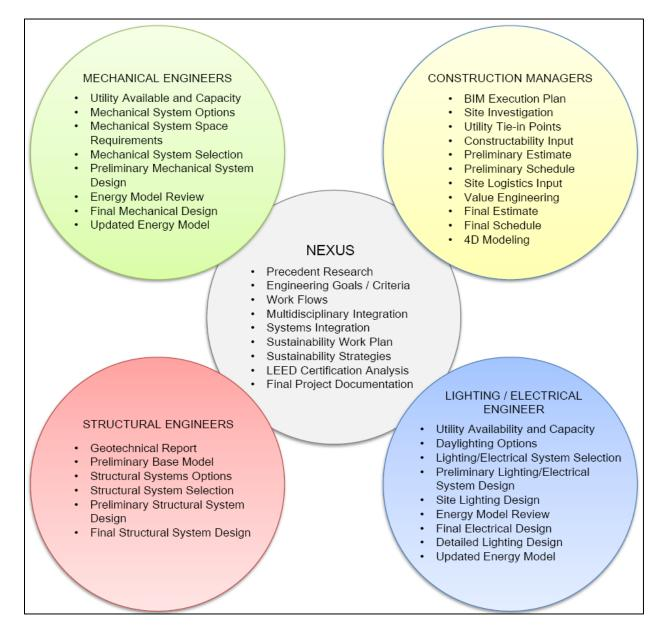


Figure 1 BIM roles and responsibilities

This figure displays the individual disciplines' specific tasks. The center circle shows the synthesis of multidisciplinary integration.



## SECTION F: BIM PROCESS DESIGN

- 1. LEVEL ONE TEAM PROCESS OVERVIEW MAP: Attachment 1
- 2. LIST OF LEVEL TWO DETAILED TEAM MEMBER PROCESS MAP(S): Attachment 2



# SECTION G: BIM INFORMATION EXCHANGES

BIM Goal Use Analysis Worksheet							
BIM Use	Project	Disciplines	Discipline	Name Data			
BIM Use	Importance	Involved	Importance	Necessary Data			
	High / Med /		High / Med /				
	Low Low						
			Design Pha	se			
		СМ	High	Constructability input to design models			
Design Review	Uich	SE	High	Structural design models			
Design Keview	High	ME	High	Mechanical design models			
		LE	High	Lighting / Electrical design models			
		СМ	High	Design models			
3D Coordination	High	SE	High	Design models, ETABS and SAP models			
5D Coordination	rign	ME	High	Design models			
		LE	High	Design models, ceiling plans			
Structural Analysis	High	SE	High	Local codes, ETABS and SAP models			
Lighting Analysis	High	LE	High	AGI and Daysim models			
Mechanical Analysis	High	ME	High	Energy model and equipment sizing and selection			
	High	ME	High	Preliminary Vasari model and later more accurate			
Energy Analysis				energy model			
		LE	High	AGI - lighting power density information			
		СМ	High	Materials and energy data			
Sustainability		SE	High	Material efficiency data			
(LEED) Evaluation	High	ME	High	Energy model and IAQ information			
		LE	High	AGI and Daysim analysis			
Phase Planning (4D Modeling)	High	СМ	High	Design models, project schedule			
S.F. / Detailed Cost Estimation	High	СМ	High	Materials, building statistics			
Existing Conditions	Med	СМ	Med	Site data			
Existing Conditions	med	SE	Med	Ggeotechnical report			
		СМ	Med	4D coordinated model			
Beened Medalize	Med	SE	Med	Structural and ETABS model			
Record Modeling	mea	ME	Med	Model and equipment selection			
		LE	Med	Analyses and models			
Site Utilization Planning	High	СМ	High	Site layout, equipment, material laydown, project schedule			

Table 5 BIM Goal Use Analysis

The above table describes each of our team's BIM uses and the result of each.



Team Overall Process Map					
Presentation #1	Presentation #2	Presentation #3	<b>Proposal Presentation</b>	Written Submission	Final Presentation
14 September 2012	3 October 2012	24 October 2012	12 November 2012	22 February 2012	3-5 April 2012
Design Review					
		3D Coordination			
		Structural Analysis			[
		Lighting Analysis			[
		Mechanical Analysis	н		
Energy Analysis					[
		Sustainability (LEEI	D) Evaluation		
			Phase Planning (4D Modeli	ng)	
	S.F. / Detailed Cost	Estimation			[
Existing Conditions	5	[			
					Record Modeling
Site Utilization Plan	ning			·	

Table 6 Team Overall Process Map

This figure summarizes our Team Overall Process Map and the duration of each BIM use by phase.

See Page 15 for more information exchanges between various technologies.



## SECTION I: COLLABORATION PROCEDURES

#### 1. COLLABORATION STRATEGY:

- Weekly meeting schedule time (see schedule below) and location (333 Sackett Building)
- Team communication group text messaging, Google Docs, common file storage
- Continual interdisciplinary interaction for building systems' integration
- Team leaders selected based on project phase
- Meeting minutes issued and discussed after each meeting to accomplish team objectives by next meeting date

#### 2. TEAM DECISION MAKING PROCESS:

- Phase I: Idea(s) presented
- Phase II: Ideas(s) discussed
- Phase III: Reach consensus
- Phase IV: If step 3 fails, closed vote need 4 votes in favor to proceed

#### 3. MEETING PROCEDURES / TIMES:

Meeting minute structure:

- 1.1 Old Business
- 1.2 New Business
- 1.3 Team Schedule
- 1.4 Team Deliverables1.5 Construction Management
- 1.6 Structural Engineering
- 1.7 Mechanical Engineering
- 1.8 Lighting / Electrical Engineering
- 1.9 Future Business

Construction managers are responsible for recording and publishing meeting minutes. Construction managers will host and lead all meetings unless it is deemed prudent by all Nexus team members that another discipline should host and lead the meeting based on the project phase. A blank copy of the meeting minutes template is attached for reference.



The table below illustrates the common meeting times for all team members, shown in purple, for integration of BIM deliverables. The other shades indicate individual discipline meeting times.

	Sunday	Monday	Tuesday	Wednesday	Thursday	Friday	Saturday
8:00							
8:30							
9:00							
9:30							
10:00							
10:30							
11:00							
11:30							
12:00							
12:30							
1:00							
1:30							
2:00							
2:30							
3:00							
3:30							
4:00							
4:30							
5:00							
5:30							
6:00							
6:30							
7:00							
7:30							
8:00							

Table 7 Nexus weekly meeting schedule

NEXUS
Construction Managers
Structural Engineers
Mechanical Engineers
Lighting / Electrical Engineer



#### 4. MEETING TYPES:

Meeting Type	Project Stage	Frequency	Participants	Location
BIM Execution Plan	Presentation #1	5x / week	All	333 Sackett
3D Coordination	Presentation #3	3x / week	All	334 Sackett
Structural Analysis	Presentation #3	3x / week	All	335 Sackett
Lighting Analysis	Presentation #3	3x / week	All	336 Sackett
Mechanical Analysis	Presentation #3	3x / week	All	337 Sackett
Energy Analysis	Proposal Presentation	1x / week	All	338 Sackett
Sustainability (LEED) Evaluation	Presentation #3	2x / week	All	339 Sackett
Phase Planning (4D Modeling)	Proposal Presentation	3x / week	A11	340 Sackett
S.F. / Detailed Cost Estimation	Presentation #2	3x / week	All	341 Sackett
Existing Conditions	Presentation #1	3x / week	A11	342 Sackett
Record Modeling	Proposal Presentation	1x / week	All	343 Sackett
Site Utilization Planning	Presentation #1	2x / week	All	344 Sackett

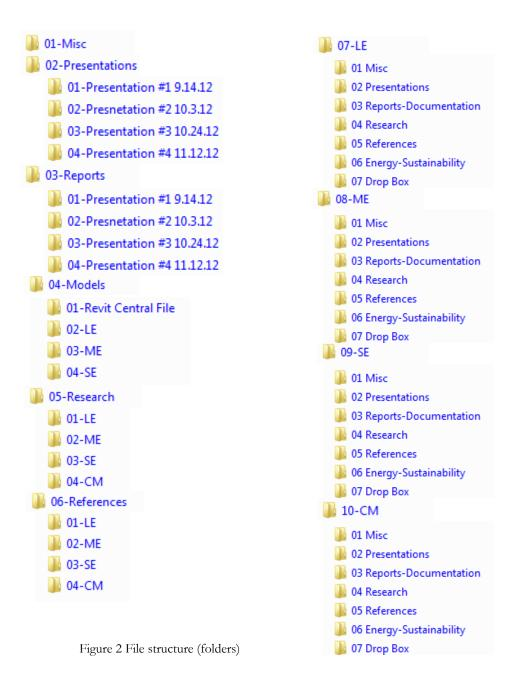
Table 8 Meeting Types

The table above displays the meeting types (based on BIM Uses) and their respective frequencies. Each team member is invited to all meetings, for full integration purposes, to garner full comprehension of all disciplines' aspects.



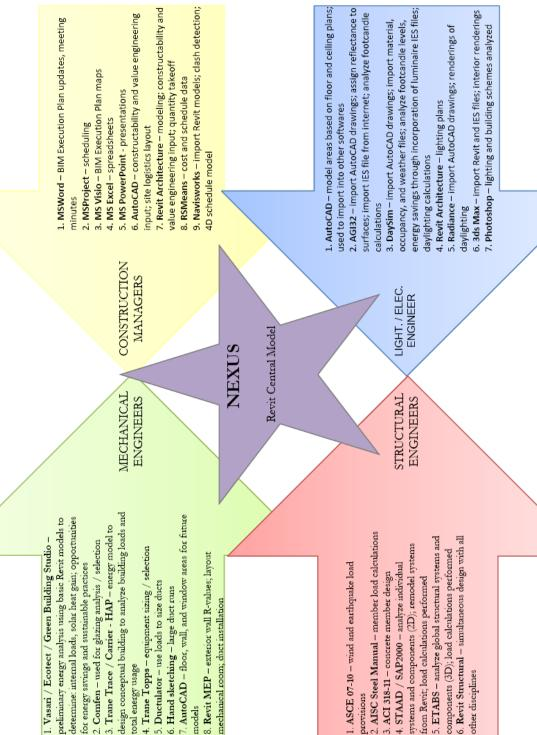
#### 5. ELECTRONIC COMMUNICATION PROCEDURES:

File structure



File naming structure: date\_file name i.e. 9.10.12 BIM Ex Plan





# 6. MODEL STRUCTURE AND INFORMATION EXCHANGE:

The information contained in these models will be utilized to develop the integrate Revit Central Model.



# SECTION M: PROJECT DELIVERABLES

BIM Submittal Item	Project Phase	Due Date	Format
BIM Execution Plan, Base Model, Research	Presentation #1	14 September 2012	MS Word, Excel, and PowerPoint, Adobe PDF, Autodesk Revit Architecture
TBD	Presentation #2	3 October 2012	TBD
TBD	Presentation #3	24 October 2012	TBD
TBD		12 November 2012	TBD
Written Submission	AEI Submission	22 February 2013	TBD
Final Presentation	AEI Competition	3-5 April 2013	TBD
Final Documentation	Documentation	April 2013	TBD

Table 8 Project Deliverables

# SECTION N: LESSONS LEARNED

Coming Soon

## **SECTION O: ATTACHMENTS**

- 1. LEVEL ONE TEAM PROCESS OVERVIEW MAP: [From Section F]
- 2. LEVEL 2 DETAILED TEAM MEMBER PROCESS MAP(S) [From Section F]
- 3. MEETING MINUTES TEMPLATE: [From Section I]

