





# Lafayette Tower 801 17th St. NW, Washington D.C.



### **Project Overview**



# Lafayette Tower 801 17th St. NW, Washington D.C.



# General Building Data

**Building name:** Lafayette Tower

Location and Site: 801 17th St. NW, Washington D.C.

Building Occupant Name: Louis Dreyfus Properties
Occupancy or Function Types (type of building): Office / Corporate
Size (total square feet): 328,00 SF
Number of stories above grade: 11

Primary project team:

y project team:

Construction Manager: <u>Clark Construction Group, LLC</u>

Owner: <u>Louis Dreyfus Property Group</u>

Architect: <u>Kevin Roche John Dinkeloo & Associates, LCC</u>

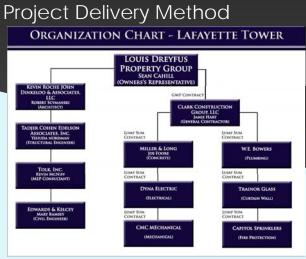
Structural Engineer: <u>Tadjer-Cohen-Edelson & Associates, Inc</u>

MEP Engineer: Tolk, Inc.

Civil Engineer: Edwards & Kelcey

Construction: August 2006– December 2009





# General Building Data

**Building name:** Lafayette Tower

Location and Site: 801 17th St. NW, Washington D.C. Building Occupant Name: Louis Dreyfus Properties

Occupancy or Function Types (type of building): Office / Corporate Size (total square feet): 328,00 SF

Number of stories above grade: 11

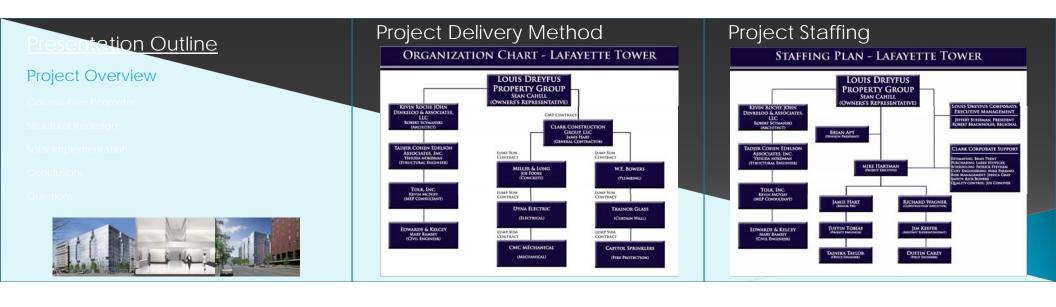
Primary project team:

Construction Manager: <u>Clark Construction Group, LLC</u> Owner: <u>Louis Dieyfus Property Group</u> Architect: <u>Kevin Roche John Dinkeloo & Associates, LCC</u>

Structural Engineer: <u>Tadjer-Cohen-Edelson & Associates, Inc</u>

MEP Engineer: Tolk, Inc.

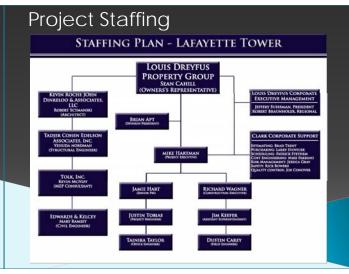
Civil Engineer: Edwards & Kelcey
Construction: August 2006- December 2009





### Owner / GC Relations

- •Had prior relationship that run dry
- •This project was a good opportunity for the two companies to reestablish that relationship
- Reestablishing the relationship would lead to:
  - Continued work between to and Clark
  - Both parties making \$\$
- This added additional pressure on both companies staffs to make this project successful



### Project Overview

Column-Free Perimeter

Structural Redesign

Solar Implementation

Conclusion

Question



#### Owner / GC Relations

- •Had prior relationship that run dry
- •This project was a good opportunity for the two companies to reestablish that relationship
- Reestablishing the relationship would lead to:
  - Continued work between LB and Clark
  - Both parties making \$\$
- This added additional pressure on both companies staffs to make this project successful

#### Site Location













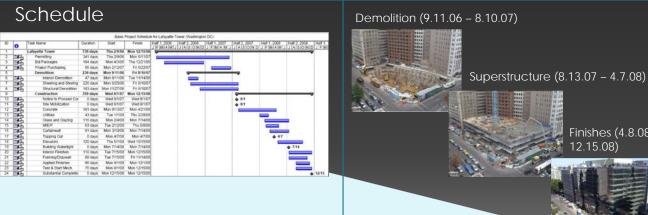












Finishes (4.8.08 – 12.15.08)

Project Overview

#### Column-Free Perimeter

Structural Redesign

Solar Implementation

Conclusion

Question



# Column-Free Perimeter Depth

#### Problem:

The column-free perimeters are an exciting feature for potential tenants because of the increased square footage of window space they provide on the North. West, and South faces of the building but they greatly increase the difficulty of construction due to the incorporation of detailed fall protection plans and capillevered slabs.

Project Overview

#### Column-Free Perimeter

Structural Redesign

Solar Implementation

Conclusion

Ouestion




## Column-Free Perimeter Depth

#### Problem:

The column-free perimeters are an exciting feature for potential tenants because of the increased square footage of window space they provide on the North West and South faces of the building but they greatly increase the difficulty of construction due to the incorporation of detailed fall protection plans and capillevered stabs

#### Solution:

I agree that the views to the South side of the building are worthwhile due to the fact that they overlook The White House. However, I don't feel the views to the West and North are worthy of the extra time, money and energy needed to incorporate this feature. Therefore, I expose to remove this feature on these lades of the building.



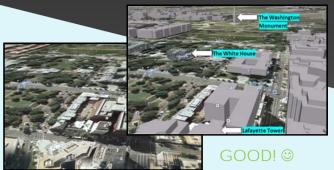
Column-Free Perimeter Depth

South Facing Views:

GOOD! ©



Column-Free Perimeter Depth
South Facing Views:



West Facing Views:

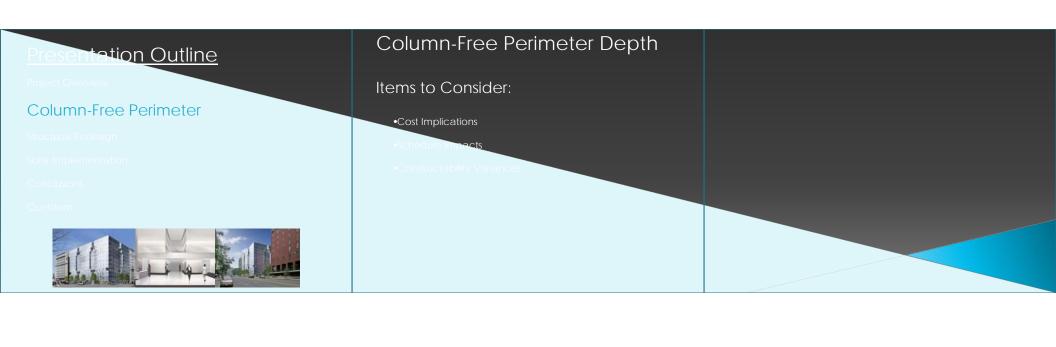






POOR 🕾







# Column-Free Perimeter Depth

#### Items to Consider:

- •Cost Implications
- •Schedule Impacts
- Constructability Variance

#### Main Sources of Information:

- •Owners Representative
- Clark Construction Rep.
- •Information From Structural Redesign (obtained in structural breadth)

Project Overview

#### Column-Free Perimeter

Structural Redesign

Solar Implementation

Conclusion

Ouestion



# Column-Free Perimeter Depth

#### Important Info From Owner's Rep.:

- The cantilever cost him \$1.00/gsf. With the building sitting at 228,000 SF, the addition of the cantilever cost
- The column free permeter increase the value of the rental space somewhere between \$0.25 and \$0.50 personal square foot.
- The typical lease period is 15 year

#### Main Sources of Information:

- •Owners Representative
- Clark Construction Rep.
- •Information From Structural Redesign (obtained in structural breadth)

#### Column-Free Perimeter



# Column-Free Perimeter Depth

#### Important Info From Owner's Rep.:

The cantilever cost him \$1.00/gsf. With the building sitting at around \$228,000 SF, the addition of the cantilever cost approximately \$228,000.

The column-free perimeter increases the value of the rental space somewhere between \$0.25 and \$0.50 per square foot.

|       | Cantilever Value Calculator       |        |        |            |             |     |       |             |              |
|-------|-----------------------------------|--------|--------|------------|-------------|-----|-------|-------------|--------------|
|       | Floor Area                        | Low    | High   |            |             | Тур | ical  |             |              |
| Floor | (SF)                              | \$/SF  | \$/SF  | Value      | Range       | Lea | ase   | Value       | Range        |
| 2nd   | 17,482                            | \$0.25 | \$0.50 | \$4,370.50 | \$8,741.00  | 15  | years | \$65,557.50 | \$131,115.00 |
| 3rd   | 21,156                            | \$0.25 | \$0.50 | \$5,289.00 | \$10,578.00 | 15  | years | \$79,335.00 | \$158,670.00 |
| 4th   | 20,556                            | \$0.25 | \$0.50 | \$5,139.00 | \$10,278.00 | 15  | years | \$77,085.00 | \$154,170.00 |
| 5th   | 21,006                            | \$0.25 | \$0.50 | \$5,251.50 | \$10,503.00 | 15  | years | \$78,772.50 | \$157,545.00 |
| 6th   | 21,006                            | \$0.25 | \$0.50 | \$5,251.50 | \$10,503.00 | 15  | years | \$78,772.50 | \$157,545.00 |
| 7th   | 21,006                            | \$0.25 | \$0.50 | \$5,251.50 | \$10,503.00 | 15  | years | \$78,772.50 | \$157,545.00 |
| 8th   | 21,006                            | \$0.25 | \$0.50 | \$5,251.50 | \$10,503.00 | 15  | years | \$78,772.50 | \$157,545.00 |
| 9th   | 21,006                            | \$0.25 | \$0.50 | \$5,251.50 | \$10,503.00 | 15  | years | \$78,772.50 | \$157,545.00 |
| 10th  | 20,856                            | \$0.25 | \$0.50 | \$5,214.00 | \$10,428.00 | 15  | years | \$78,210.00 | \$156,420.00 |
| 11th  | 21,156                            | \$0.25 | \$0.50 | \$5,289.00 | \$10,578.00 | 15  | years | \$79,335.00 | \$158,670.00 |
|       | Total \$773,385.00 \$1,546,770.00 |        |        |            |             |     |       |             |              |

Project Overview

#### Column-Free Perimeter

Structural Redesign

Solar Implementation

Conclusions

Questions



# Column-Free Perimeter Depth

|                  | Cantilever Value / Floors Leased |              |              |                |                |  |  |  |
|------------------|----------------------------------|--------------|--------------|----------------|----------------|--|--|--|
| Floors<br>Leased | Value Range/ Floor               |              | Low Total    | Ave. Total     | High Total     |  |  |  |
| 1                | \$77,338.50                      | \$154,677.00 | \$77,338.50  | \$116,007.75   | \$154,677.00   |  |  |  |
| 2                | \$77,338.50                      | \$154,677.00 | \$154,677.00 | \$232,015.50   | \$309,354.00   |  |  |  |
| 3                | \$77,338.50                      | \$154,677.00 | \$232,015.50 | \$348,023.25   | \$464,031.00   |  |  |  |
| 4                | \$77,338.50                      | \$154,677.00 | \$309,354.00 | \$464,031.00   | \$618,708.00   |  |  |  |
| 5                | \$77,338.50                      | \$154,677.00 | \$386,692.50 | \$580,038.75   | \$773,385.00   |  |  |  |
| 6                | \$77,338.50                      | \$154,677.00 | \$464,031.00 | \$696,046.50   | \$928,062.00   |  |  |  |
| 7                | \$77,338.50                      | \$154,677.00 | \$541,369.50 | \$812,054.25   | \$1,082,739.00 |  |  |  |
| 8                | \$77,338.50                      | \$154,677.00 | \$618,708.00 | \$928,062.00   | \$1,237,416.00 |  |  |  |
| 9                | \$77,338.50                      | \$154,677.00 | \$696,046.50 | \$1,044,069.75 | \$1,392,093.00 |  |  |  |
| 10               | \$77,338.50                      | \$154,677.00 | \$773,385.00 | \$1,160,077.50 | \$1,546,770.00 |  |  |  |

|       | Cantilever Value Calculator       |        |        |            |             |     |       |             |              |
|-------|-----------------------------------|--------|--------|------------|-------------|-----|-------|-------------|--------------|
|       | Floor Area                        | Low    | High   |            |             | Тур | ical  |             |              |
| Floor | (SF)                              | \$/SF  | \$/SF  | Value      | Range       | Lea | ase   | Value       | Range        |
| 2nd   | 17,482                            | \$0.25 | \$0.50 | \$4,370.50 | \$8,741.00  | 15  | years | \$65,557.50 | \$131,115.00 |
| 3rd   | 21,156                            | \$0.25 | \$0.50 | \$5,289.00 | \$10,578.00 | 15  | years | \$79,335.00 | \$158,670.00 |
| 4th   | 20,556                            | \$0.25 | \$0.50 | \$5,139.00 | \$10,278.00 | 15  | years | \$77,085.00 | \$154,170.00 |
| 5th   | 21,006                            | \$0.25 | \$0.50 | \$5,251.50 | \$10,503.00 | 15  | years | \$78,772.50 | \$157,545.00 |
| 6th   | 21,006                            | \$0.25 | \$0.50 | \$5,251.50 | \$10,503.00 | 15  | years | \$78,772.50 | \$157,545.00 |
| 7th   | 21,006                            | \$0.25 | \$0.50 | \$5,251.50 | \$10,503.00 | 15  | years | \$78,772.50 | \$157,545.00 |
| 8th   | 21,006                            | \$0.25 | \$0.50 | \$5,251.50 | \$10,503.00 | 15  | years | \$78,772.50 | \$157,545.00 |
| 9th   | 21,006                            | \$0.25 | \$0.50 | \$5,251.50 | \$10,503.00 | 15  | years | \$78,772.50 | \$157,545.00 |
| 10th  | 20,856                            | \$0.25 | \$0.50 | \$5,214.00 | \$10,428.00 | 15  | years | \$78,210.00 | \$156,420.00 |
| 11th  | 21,156                            | \$0.25 | \$0.50 | \$5,289.00 | \$10,578.00 | 15  | years | \$79,335.00 | \$158,670.00 |
|       | Total \$773,385.00 \$1,546,770.00 |        |        |            |             |     |       |             |              |

Project Overview

#### Column-Free Perimeter

Structural Redesign

Solar Implementation

Conclusion

Question



# Column-Free Perimeter Depth

### Important Info From Clark Rep.:

- Installation is very similar between a cantilevered slab vs. a
- shedule and constructability, both
- The real differences are apparent when considering safety for the cantilevered slabs
  - Quality Control needs to be monitored much more stringentl
  - •The associated fall protection plan makes tasks more difficult/time intensive

Project Overview

#### Column-Free Perimeter

Structural Redesign

Solar Implementation

Conclusions

Question:



# Column-Free Perimeter Depth

#### Important Info From Clark Rep.:

Installation is very similar between a cantilevered slab vs. a

- As far as installation costs schedule and constructability, both
- •The real differences are apparent when considering safety for the cantilevered slabs
  - Quality Control needs to be monitored much more stringent
  - •The associated fall protection plan makes tasks more difficult/time intensive

#### Materials Needed for Addition Safety:



In Column Anchor Strap
(2) Per column



\*\*\*

Retractable Lifeline Cable

Full Body Harness

Project Overview

#### Column-Free Perimeter

Structural Redesign

Solar Implementation

Conclusion

Question:



#### Extra Man Hours Safety Plan Causes:

"The major drawback of this plan is the additional time caused for people who are affected by it. Something that would take an hour would take approximately an hour and a half if it had to be done outside of the cables."

| Fall Protection Labor Cost |             |             |                 |                 |            |  |  |
|----------------------------|-------------|-------------|-----------------|-----------------|------------|--|--|
| Employee Classification    | Hours/Day   | Multiplier  | Duration (days) | Wage<br>(\$/hr) | Cost (\$)  |  |  |
| Engineer                   | 6           | 0.33        | 56              | 32              | \$3,548.16 |  |  |
| Helper                     | 6           | 0.33        | 56              | 23              | \$2,550.24 |  |  |
| Engineer                   | 4           | 0.33        | 75              | 32              | \$3,168.00 |  |  |
| Helper                     | 4           | 0.33        | 75              | 23              | \$2,277.00 |  |  |
|                            | \$11,543.40 |             |                 |                 |            |  |  |
|                            | \$2,885.85  |             |                 |                 |            |  |  |
|                            | Total       | \$14,429.25 |                 |                 |            |  |  |

#### Materials Needed for Addition Safety:



In Column Anchor Strap
(2) Per column



Retractable Lifeline Cable

Full Body Harness

Project Overview

#### Column-Free Perimeter

Structural Redesign

Solar Implementation

Conclusion

Question



#### Extra Man Hours Safety Plan Causes:

"The major drawback of this plan is the additional time caused for people who are affected by it. Something that would take an hour would take approximately an hour and a half if it had to be done outside of the cables."

| Fall Protection Labor Cost |             |             |                 |                 |            |  |
|----------------------------|-------------|-------------|-----------------|-----------------|------------|--|
| Employee Classification    | Hours/Day   | Multiplier  | Duration (days) | Wage<br>(\$/hr) | Cost (\$)  |  |
| Engineer                   | 6           | 0.33        | 56              | 32              | \$3,548.16 |  |
| Helper                     | 6           | 0.33        | 56              | 23              | \$2,550.24 |  |
| Engineer                   | 4           | 0.33        | 75              | 32              | \$3,168.00 |  |
| Helper                     | 4           | 0.33        | 75              | 23              | \$2,277.00 |  |
|                            | \$11,543.40 |             |                 |                 |            |  |
|                            | \$2,885.85  |             |                 |                 |            |  |
|                            | Total       | \$14,429.25 |                 |                 |            |  |

#### Effect on Curtain Wall Sub-Contractor:

Curtain Wall Total Cost = approx. \$4 million

Total Labor Cost (%15) = approx. \$600,000

Production Rate Reduction = approx. 20%

Increase in Labor Cost = approx. \$120,000

Project Overview

#### Column-Free Perimeter

Structural Redesigr

Solar Implementation

Conclusion

Question



## Information From Structural Redesign:

This study involved redesigning the column layout in order to create an optimal plan that kept the column-free design on the South face of the building but incorporated a more typical layout for the columns on the West and North faces while keeping it as close to the original design as possible.

Project Overview

#### Column-Free Perimeter

Structural Redesign

Solar Implementation

Conclusion:

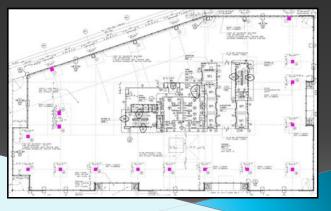
Question:



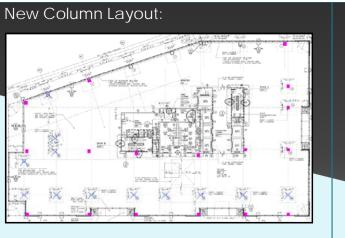
### Information From Structural Redesign:

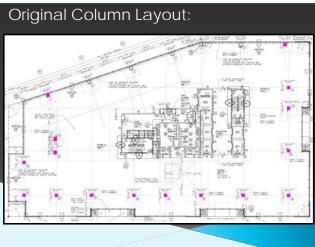
This study involved redesigning the column layout in order to create an optimal plan that kept the column-free design on the South face of the building but incorporated a more typical layout for the columns on the West and North faces while keeping it as close to the original design as possible.

#### Original Column Layout



# Project Overview Column-Free Perimeter Structural Redesign Solar Implementation Conclusions Questions





Project Overview

#### Column-Free Perimeter

Structural Redesign

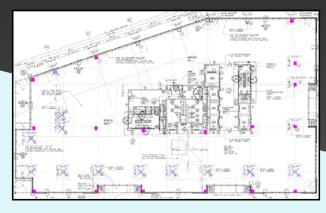
Solar Implementation

Conclusion

Ouestion



#### New Column Layout:



#### Results:

- •New design is structural stable with little changes to original slab and reinforcing designs
- •70% removal of the cantilevered slabs
- •Original cost of cantilever, \$328,000, is reduces it by \$229,600 to \$98,400
- •The new design will retain between approx. 50-66% of the original increased rental value

#### Column-Free Perimeter



#### Pros vs. Cons

#### Means of Tabulation:

Original Design:
•The total value of the scenario can be found by taking the average value the column-free exterior brings to the building per floor and subtract the cost of the

There will be a different values depending on the number of floors being leased

wed from fall protection materials and extra labor for w) will be compiled

se exterior brings to each floor will head they are the second se

#### Column-Free Perimeter



#### Pros vs. Cons

#### Means of Tabulation:

Original Design:
•The total value of the scenario can be found by taking the average value the column-free exterior brings to the building per floor and subtract the cost of the

There will be a different values depending on the number of floors being leased

wed from fall protection materials and extra labor for v) will be compiled


ee exterior brings to each floor will be exterior brings to each floor will removal

#### Column-Free Exterior Value Calculator for Original Design

|               | Cantilever Value / Floors Leased |                |                 |               |  |  |  |  |
|---------------|----------------------------------|----------------|-----------------|---------------|--|--|--|--|
|               |                                  | Origir         | nal Design      |               |  |  |  |  |
| Floors Leased | Value/ Floor                     | Ave. Total     | Cantilever Cost | Total Value   |  |  |  |  |
| 1             | \$116,007.80                     | \$116,007.80   | \$328,000       | -\$211,992.20 |  |  |  |  |
| 2             | \$116,007.80                     | \$232,015.60   | \$328,000       | -\$95,984.40  |  |  |  |  |
| 3             | \$116,007.80                     | \$348,023.40   | \$328,000       | \$20,023.40   |  |  |  |  |
| 4             | \$116,007.80                     | \$464,031.20   | \$328,000       | \$136,031.20  |  |  |  |  |
| 5             | \$116,007.80                     | \$580,039.00   | \$328,000       | \$252,039.00  |  |  |  |  |
| 6             | \$116,007.80                     | \$696,046.80   | \$328,000       | \$368,046.80  |  |  |  |  |
| 7             | \$116,007.80                     | \$812,054.60   | \$328,000       | \$484,054.60  |  |  |  |  |
| 8             | \$116,007.80                     | \$928,062.40   | \$328,000       | \$600,062.40  |  |  |  |  |
| 9             | \$116,007.80                     | \$1,044,070.20 | \$328,000       | \$716,070.20  |  |  |  |  |
| 10            | \$116,007.80                     | \$1,160,078.00 | \$328,000       | \$832,078.00  |  |  |  |  |







#### New Design Benefits:

 Material
 Labor
 Total \$\$

 Safety Plan
 \$11,830
 \$14,430
 \$26,260

|                |               | Original Value | Multiplier | New Cost  |
|----------------|---------------|----------------|------------|-----------|
|                | Cantilever    | \$328,000      | 30%        | \$98,400  |
| Curtain Wall L | abor Savings  | \$600,000      | 20%        | \$120,000 |
| New            | Value / Floor | \$116,008      | 58%        | \$67,285  |

# Column-Free Exterior Value Calculator for New Design

|               | Cantilever Value / Floors Leased |              |           |                 |              |  |  |
|---------------|----------------------------------|--------------|-----------|-----------------|--------------|--|--|
|               |                                  |              | New Des   | ign             |              |  |  |
| Floors Leased | Value/ Floor                     | Ave. Total   | Benefits  | Cantilever Cost | Total Value  |  |  |
| 1             | \$67,284.52                      | \$67,284.52  | \$146,260 | \$98,400        | \$115,144.52 |  |  |
| 2             | \$67,284.52                      | \$134,569.05 | \$146,260 | \$98,400        | \$182,429.05 |  |  |
| 3             | \$67,284.52                      | \$201,853.57 | \$146,260 | \$98,400        | \$249,713.57 |  |  |
| 4             | \$67,284.52                      | \$269,138.10 | \$146,260 | \$98,400        | \$316,998.10 |  |  |
| 5             | \$67,284.52                      | \$336,422.62 | \$146,260 | \$98,400        | \$384,282.62 |  |  |
| 6             | \$67,284.52                      | \$403,707.14 | \$146,260 | \$98,400        | \$451,567.14 |  |  |
| 7             | \$67,284.52                      | \$470,991.67 | \$146,260 | \$98,400        | \$518,851.67 |  |  |
| 8             | \$67,284.52                      | \$538,276.19 | \$146,260 | \$98,400        | \$586,136.19 |  |  |
| 9             | \$67,284.52                      | \$605,560.72 | \$146,260 | \$98,400        | \$653,420.72 |  |  |
| 10            | \$67,284.52                      | \$672,845.24 | \$146,260 | \$98,400        | \$720,705.24 |  |  |

# Project Overview Column-Free Perimeter Structural Redesign Solar Implementation Conclusions Questions

# Design Value Comparison

| FLOORS LEASED | OLD DESIGN    | NEW DESIGN   |
|---------------|---------------|--------------|
| 1             | -\$211,992.20 | \$115,144.52 |
| 2             | -\$95,984.40  | \$182,429.05 |
| 3             | \$20,023.40   | \$249,713.57 |
| 4             | \$136,031.20  | \$316,998.10 |
| 5             | \$252,039.00  | \$384,282.62 |
| 6             | \$368,046.80  | \$451,567.14 |
| 7             | \$484,054.60  | \$518,851.67 |
| 8             | \$600,062.40  | \$586,136.19 |
| 9             | \$716,070.20  | \$653,420.72 |
| 10            | \$832,078.00  | \$720,705.24 |

# Column-Free Exterior Value Calculator for New Design

|               | Cantilever Value / Floors Leased |              |           |                 |              |  |  |
|---------------|----------------------------------|--------------|-----------|-----------------|--------------|--|--|
|               |                                  |              | New Des   | ign             |              |  |  |
| Floors Leased | Value/ Floor                     | Ave. Total   | Benefits  | Cantilever Cost | Total Value  |  |  |
| 1             | \$67,284.52                      | \$67,284.52  | \$146,260 | \$98,400        | \$115,144.52 |  |  |
| 2             | \$67,284.52                      | \$134,569.05 | \$146,260 | \$98,400        | \$182,429.05 |  |  |
| 3             | \$67,284.52                      | \$201,853.57 | \$146,260 | \$98,400        | \$249,713.57 |  |  |
| 4             | \$67,284.52                      | \$269,138.10 | \$146,260 | \$98,400        | \$316,998.10 |  |  |
| 5             | \$67,284.52                      | \$336,422.62 | \$146,260 | \$98,400        | \$384,282.62 |  |  |
| 6             | \$67,284.52                      | \$403,707.14 | \$146,260 | \$98,400        | \$451,567.14 |  |  |
| 7             | \$67,284.52                      | \$470,991.67 | \$146,260 | \$98,400        | \$518,851.67 |  |  |
| 8             | \$67,284.52                      | \$538,276.19 | \$146,260 | \$98,400        | \$586,136.19 |  |  |
| 9             | \$67,284.52                      | \$605,560.72 | \$146,260 | \$98,400        | \$653,420.72 |  |  |
| 10            | \$67,284.52                      | \$672,845.24 | \$146,260 | \$98,400        | \$720,705.24 |  |  |

Project Overview

#### Column-Free Perimeter

Structural Redesign

Solar Implementation

Conclusion

Question



#### Design Value Comparison

| FLOORS LEASED | OLD DESIGN    | NEW DESIGN   |
|---------------|---------------|--------------|
| 1             | -\$211,992.20 | \$115,144.52 |
| 2             | -\$95,984.40  | \$182,429.05 |
| 3             | \$20,023.40   | \$249,713.57 |
| 4             | \$136,031.20  | \$316,998.10 |
| 5             | \$252,039.00  | \$384,282.62 |
| 6             | \$368,046.80  | \$451,567.14 |
| 7             | \$484,054.60  | \$518,851.67 |
| 8             | \$600,062.40  | \$586,136.19 |
| 9             | \$716,070.20  | \$653,420.72 |
| 10            | \$832,078.00  | \$720,705.24 |

#### Recommendations

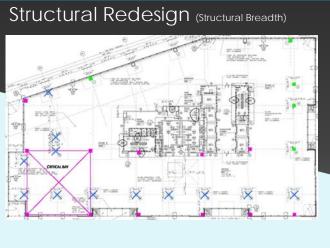
The first thing that needs to be said about this analysis is that a good portion of the items that values were found for are subjective and almost, if not, impossible to obtain a 100% value for. That being said, I feel that a fair representation for each scenario has been selected and used to help determine a solution which is:

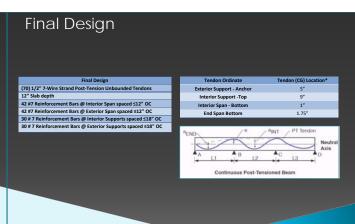
Construct the building with the partial removal of the column-free exterior

•If less than 8 floors are being leased, then the new design is more valuable the original design over the first 15 years of operation

od ay's economy will make leasing 8 or more floors an extremely







### Solar Implementation



# Solar Implementation (Electrical Breadth / Critical Industry Issue)

## Problem:

With today's economy in a recession and recovering global awareness of green technologies saving money and the environment is on everyone's mind. As a soon to be construction manager, both topics are of the utmost importance to manager.

### Solar Implementation



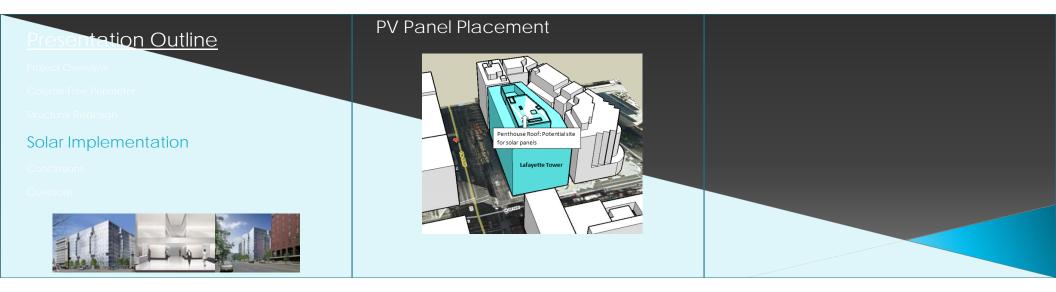
# Solar Implementation (Electrical Breadth / Critical Industry Issue)

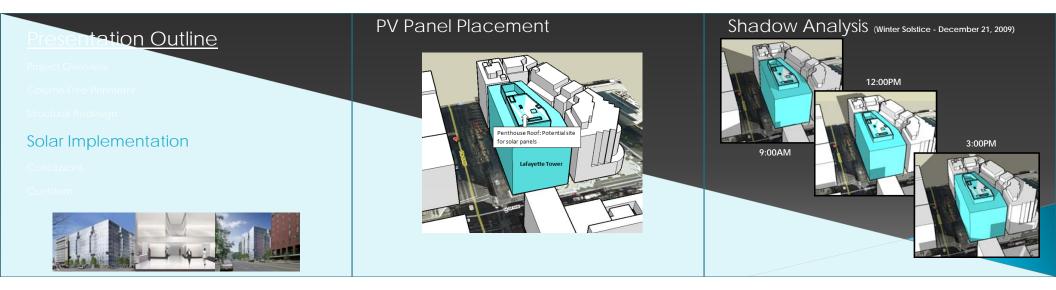
### Problem:

With today's economy in a recession and growing global awareness of green technologies saving money and the environment is on everyone's mind. As a soon to be construction manages, both topics are of the utmost importance to n

### Solution:

One answer to this question is to do everything in my power to try to incorporate as much sustainable design into my projects as possible. A great way to add sustainable design into Lafayette Tower would be the introduction of photovoltaic panels into the current bilding systems in order to utilize one of nature's greatest energy sources, the sun.





## Solar Implementation



# PV Panel Selection

### Selection Criteria:

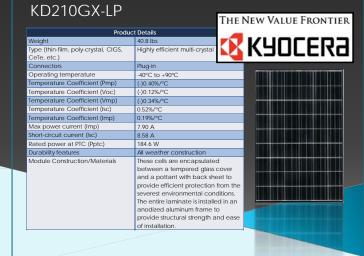
- •Is the company well-known and reputable? Are they on the front of technology?
- is the panel made for large commercial usage?is the panel made for grid fied systems?is there a vender nearby?



# PV Panel Selection

### Selection Criteria:

- •Is the company well-known and reputable? Are they on the front of technology?
- rge commercial usage?



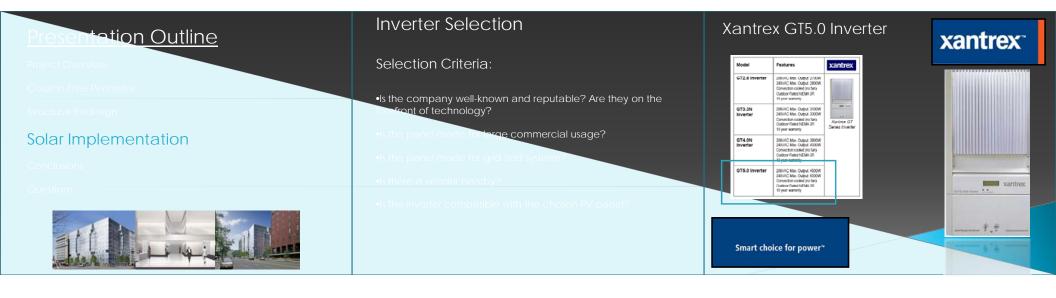
## Solar Implementation



## Inverter Selection

### Selection Criteria:

- •Is the company well-known and reputable? Are they on the front of technology?
- is the panel made for large commercial usage?
  is the panel made for grid fled systems?
  is there a vender nearby?
  is the inverter compatible with the chosen PV panel

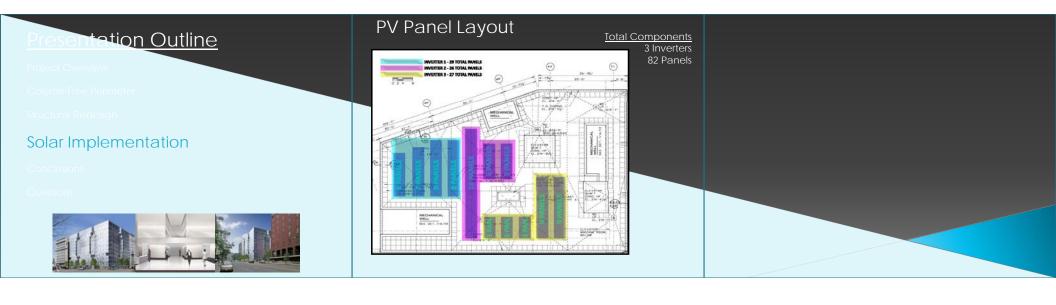


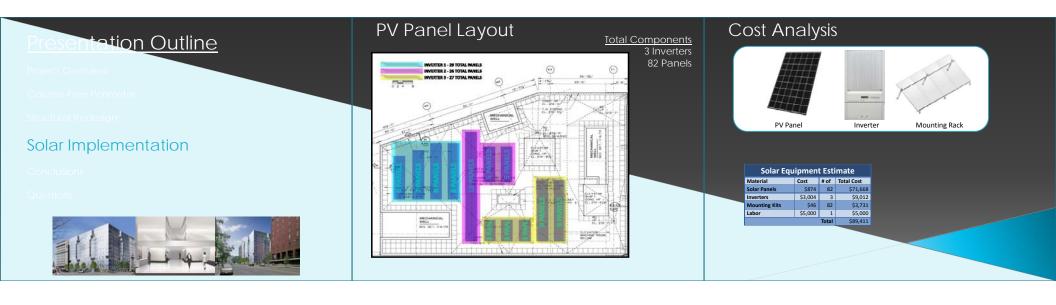


Sizing an Array
Determined from EDSGN 498A Exercise
Charts located in Final Report

| Criteria                 | Value |
|--------------------------|-------|
| Max. Modules in Series   | 15    |
| Min Modules in Series    | 10    |
| Max. Strings in Parallel | 2     |
| Max. Array Capacity      | 28    |
| w/ Derate Factor         | 29    |

| String Configurations for the Chosen Inverter |          |             |          |           |             |          |
|---|----------|-------------|----------|-----------|-------------|----------|
| # of Modules in Series                        | 1 String |             |          | 2 Strings |             |          |
|   | #        | Pac out (W) | % of max | #         | Pac out (W) | % of max |
| 1   | 1        | 168         | 3        | 2         | 336         | 7        |
| 2   | 2        | 336         | 7        | 4         | 673         | 13       |
| 3   | 3        | 505         | 10       | 6         | 1009        | 20       |
| 4   | 4        | 673         | 13       | 8         | 1345        | 27       |
| 5   | 5        | 841         | 17       | 10        | 1682        | 34       |
| 6   | 6        | 1009        | 20       | 12        | 2018        | 40       |
| 7   | 7        | 1177        | 24       | 14        | 2355        | 47       |
| 8   | 8        | 1345        | 27       | 16        | 2691        | 54       |
| 9   | 9        | 1514        | 30       | 18        | 3027        | 61       |
| 10  | 10       | 1682        | 34       | 20        | 3364        | 67       |
| 11  | 11       | 1850        | 37       | 22        | 3700        | 74       |
| 12  | 12       | 2018        | 40       | 24        | 4036        | 81       |
| 13  | 13       | 2186        | 44       | 26        | 4373        | 87       |
| 14  | 14       | 2355        | 47       | 28        | 4709        | 94       |
| 15  | 15       | 2523        | 50       | 30        | 5045        | 101      |
| 16  | 16       | 2691        | 54       | 32        | 5382        | 108      |
| 17  | 17       | 2859        | 57       | 34        | 5718        | 114      |
| 18  | 18       | 3027        | 61       | 36        | 6054        | 121      |







# Electrical Gains Determined using PV Watts

| Station Identification   |            |  |  |
|--------------------------|------------|--|--|
| City:                    | Sterling   |  |  |
| State:                   | Virginia   |  |  |
| Latitude:                | 38.95° N   |  |  |
| Longitude:               | 77.45° W   |  |  |
| Elevation:               | 82 m       |  |  |
| PV System Specifications |            |  |  |
| DC Rating:               | 17.2 kW    |  |  |
| DC to AC Derate Factor:  | 0.95       |  |  |
| AC Rating:               | 16.4 kW    |  |  |
| Array Type:              | Fixed Tilt |  |  |
| Array Tilt:              | 39.0°      |  |  |
| Array Azimuth:           | 180.0°     |  |  |
| Energy Specifications    |            |  |  |
|                          |            |  |  |

| Results |                 |           |              |  |
|---------|-----------------|-----------|--------------|--|
| Month   | Solar Radiation | AC Energy | Energy Value |  |
|         | (kWh/m²/day)    | (kWh)     | (\$)         |  |
| 1       | 3.59            | 1888      | 151.04       |  |
| 2       | 4.28            | 1982      | 158.56       |  |
| 3       | 4.80            | 2391      | 191.28       |  |
| 4       | 5.34            | 2477      | 198.16       |  |
| 5       | 5.32            | 2426      | 194.08       |  |
| 6       | 6 5.66 2500     |           | 200.00       |  |
| 7       | 5.46            | 2434      | 194.72       |  |
| 8       | 5.38            | 2439      | 195.12       |  |
| 9       | 5.07            | 2271      | 181.68       |  |
| 10      | 4.72            | 2253      | 180.24       |  |
| 11      | 3.56            | 1715      | 137.20       |  |
| 12      | 3.03            | 1525      | 122.00       |  |
| Year    | 4.68            | 26301     | 2104.08      |  |



| Solar Equipment Estimate |                      |    |            |
|--------------------------|----------------------|----|------------|
| Material                 | Cost # of Total Cost |    | Total Cost |
| Solar Panels             | \$874                | 82 | \$71,668   |
| Inverters                | \$3,004              | 3  | \$9,012    |
| Mounting Kits            | \$46                 | 82 | \$3,731    |
| Labor                    | \$5,000              | 1  | \$5,000    |
| Total \$89,411           |                      |    | \$89,411   |
|                          |                      |    |            |

# Presentation Outline Solar Implementation

# **Electrical Gains**

Determined using PV Watts

| Station Identification   |            |  |  |
|--------------------------|------------|--|--|
| City:                    | Sterling   |  |  |
| State:                   | Virginia   |  |  |
| Latitude:                | 38.95° N   |  |  |
| Longitude:               | 77.45° W   |  |  |
| Elevation:               | 82 m       |  |  |
| PV System Specifications |            |  |  |
| DC Rating:               | 17.2 kW    |  |  |
| DC to AC Derate Factor:  | 0.95       |  |  |
| AC Rating:               | 16.4 kW    |  |  |
| Array Type:              | Fixed Tilt |  |  |
| Array Tilt:              | 39.0°      |  |  |
| Array Azimuth:           | 180.0°     |  |  |
| Energy Specifications    |            |  |  |
|                          |            |  |  |

| Results |                 |           |              |  |
|---------|-----------------|-----------|--------------|--|
| Month   | Solar Radiation | AC Energy | Energy Value |  |
|         | (kWh/m²/day)    | (kWh)     | (\$)         |  |
| 1       | 3.59            | 1888      | 151.04       |  |
| 2       | 4.28            | 1982      | 158.56       |  |
| 3       | 4.80            | 2391      | 191.28       |  |
| 4       | 5.34            | 2477      | 198.16       |  |
| 5       | 5.32            | 2426      | 194.08       |  |
| 6       | 5.66            | 2500      | 200.00       |  |
| 7       | 5.46            | 2434      | 194.72       |  |
| 8       | 5.38            | 2439      | 195.12       |  |
| 9       | 5.07            | 2271      | 181.68       |  |
| 10      | 4.72            | 2253      | 180.24       |  |
| 11      | 3.56            | 1715      | 137.20       |  |
| 12      | 3.03            | 1525      | 122.00       |  |
| Year    | 4.68            | 26301     | 2104.08      |  |

### Incentives

On February 24th, 2009 the District Department of the Environment (DDOE) announced that DC residents, businesses, nonprofits and private schools may now apply for up to \$33,000 in assistance to install renewable energy systems on their buildings. Up to \$2 million for each of the next 4 years will be available which begins immediately for solar photovoltaic and wind turbine systems. PV incentives are based off of the systems kilowatt rating. It is broken off into 3 tiers.

- •\$3 for each of the first 3,000 installed watts of capacity •\$2 for each of the next 7,000 installed watts of capacity
- •\$1 for each of the next 10,000 installed watts of capacity

tte Tower's solar PV system totaled 17.2kW which means it classifier for \$30,200 in assistance.

### Solar Implementation



# Payback Period

Initial Cost = \$89,411.00

Expected Incentives = \$30,200.00

ings / Year = \$2104.08

28 Years

### Incentives

On February 24th, 2009 the District Department of the Environment (DDOE) announced that DC residents, businesses, nonprofits and private schools may now apply for up to \$33,000 in assistance to install renewable energy systems on their buildings. Up to \$2 million for each of the next 4 years will be available which begins immediately for solar photovoltaic and wind turbine systems. PV incentives are based off of the systems kilowatt rating. It is broken off into 3 tiers.

- •\$3 for each of the first 3,000 installed watts of capacity •\$2 for each of the next 7,000 installed watts of capacity
- •\$1 for each of the next 10,000 installed watts of capacity

te Tower's solar PV system totaled 17.2kW which means it for \$30,200 in assistance.

Project Overview

Column-Free Perimeter

Structural Redesigr

### Solar Implementation

Conclusion

Ouestion:



# Payback Period

Initial Cost = \$89,411.00

Expected Incentives = \$30,200.00

evings / Year = \$2104.08

Total Payback Period 28 Years

## Recommendations

Although a 28 year payback period isn't the best decision financially, I still believe this system should be incorporated. There are many benefits to a solar PV system other than \$\$ saved.

- •Electric systems generate no emissions of greenhouse gases or other pollutants, thereby reducing our impact on the global climate
- •Solar panels provide a visible demonstration of concern for the environment, community education and proactive forward thinking

the season there are things a responsible person should do, but they could a transfer potential tenants who are

Project Overview

Column-Free Perimete

Structural Redesigi

Solar Implementation

### Conclusions

Question



# Conclusions

### Column-Free Exterior ©

- Analysis included fairly subjective material but remained unbiased
- Partial removal of the column-free exterior proved to be spancially beneficial in most cases

#### Structural Redesign 😇

Proved the proposed layout could be constructed with minimal changes to existing design conditions.

### olar Implementation 😊

 Not the best decision financially but still the correct decision as a responsible member of the construction industry

